## WRA-F

# **GEFRAN**

# CONTACTLESS MAGNETOSTRICTIVE LINEAR POSITION TRANSDUCER (PROFINET IO OUTPUT)



Contactless linear position transducer with HYPERWAVE immunity, for use in a harsh industrial environment.

Main characteristics

- Optimized mechanical structure
- · Strokes from 50 to 4000mm
- · Position and velocity measurement
- Rod, nipple, exagonal flange AISI 316
- Resistance to vibrations (DIN IEC68T2/6 15q)
- Environmental protection IP67
- Working temperature: -40...+85°C
- Electromagnetic compatibility EMC 2014/30/EU
- · Compliant to the directive RoHS 2011/65/EU
- Power supply 10...32 Vdc
- Profinet IO RT & IRT interface (ver. 2.3)





magnetostrictive technology. The absence of electrical contact on the cursor eliminates all wear and guarantees almost unlimited life. High accuracy of the mesurement with reference to the non linearity, repeatability and hysteresis. High resistance to vibrations,

mechanical shocks, wide working temperature range. High performance in terms of environmental IP protection and EMC With PROFINET IO process data and alarms are always transferred in real time.

WRA-F can be configured in RT (Real Time) and IRT (Isochronous Real Time).

Profinet IRT offers synchronous communication with a minimum cycle time of 250 µs.

### **TECHNICAL DATA**

Model	50 to 4000mm				
Number of magnets	116 General Profile				
	1 Encoder Profile				
Measurements	Displacement/Velocity				
Measuring principle	Magnetostrictive				
Position read sampling time (typical), dependent on the stroke and the number of cursors	1ms typical				
Min. cycle time	250 μs				
Shock test DIN IEC68T2-27	100g -11ms-single shock				
Vibration DIN IEC68T2-6	15g / 102000Hz				
Displacement speed	≤ 10m/s				
Max. acceleration	≤ 100 m/s <sup>2</sup>				
Position data resolution (selectable)	0.5,1,2,5,10,20,50,100 μm				
Velocity data resolution (selectable)	steps/10ms, steps/100ms, steps/1000ms, mm/s				
Cursor	Floating cursor (see note)				
Working temperature	-4085°C				
Storage temperature	-40100°C				
Coefficient of temperature	25 ppm FS/°C				
Environmental protection	IP67				
Operative pressure	350 bar (peak max. 500bar)				

Note: For multi-cursor versions, the cursors have to work under the same distance and temperature conditions

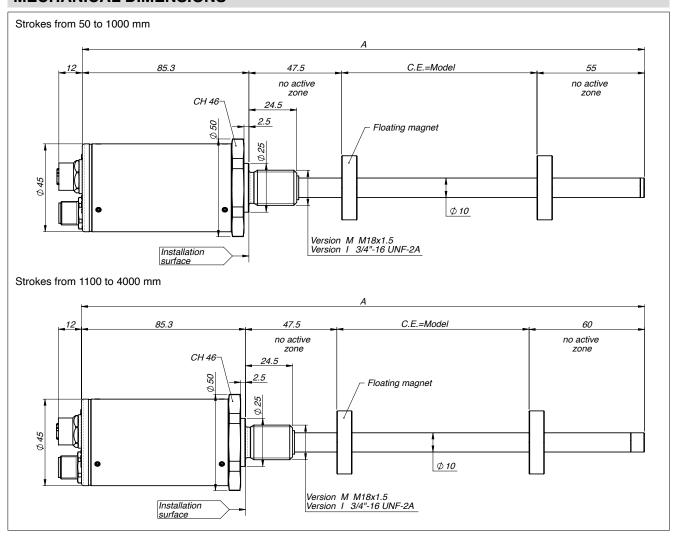
### **ELECTRICAL DATA**

Interface	Profinet IO
Protocol	Profinet RT & IRT
Profile	Encoder V 4.2
Data Transmission rate	100 MBit/s
Position data	32 bit signed (General Profile) 32 bit unsigned or 64 bit insigned (Encoder Profile V4.2)
Velocity data	32 bit signed (General Profile) 16 bit signed or 32 bit signed (Encoder Profile V4.2)
Connection	2x M12 F D-coded (Bus) 1x M12 M A-coded (Power Supply)
Nominal power supply	1032Vdc
Max. power ripple	1 Vpp
Max Power consumption	2 W
Electrical isolation	500 Vdc
Protection against polarity inversion	Yes (-30 Vdc)
Protection against overvoltage	Yes (36 Vdc)
EMC	EN 61326-1 EN 61326-2-3

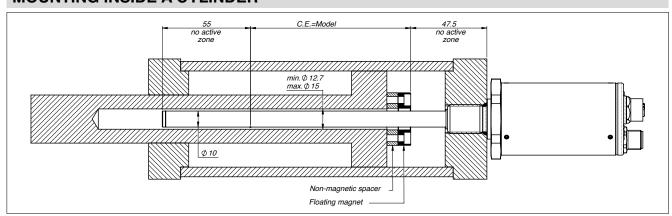
#### **CERTIFICATIONS**

CE	
EAC	
cULus (pending)	

# **MECHANICAL DIMENSIONS**

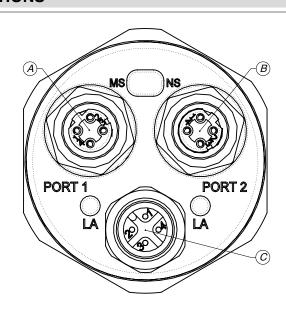


# **MOUNTING INSIDE A CYLINDER**

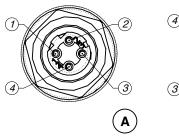


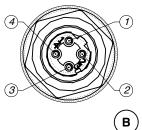
ELECTRICAL / MECHANICAL DATA																										
		50	75	100	130	150	350	360	400	450	500	550	600	650	1200	1250	1300	1400	2250	2500	2750	3000	3250	3500	3750	4000
Model		175	200	225	250	300	700	750	800	850	900	950	1000	1100	1500	1750	2000									
Sampling time	ms		0,5 1					1,5 2						3												
Max. dimensions (A)	mm		Model + 187,8 Model + 1							+ 192	2,8															
Electrical stroke	mm		Model																							
Independent linearity	± %/FS		≤ ± 0,01% FS (min ± 0,060 mm)																							
Repeatability	mm		< 0,01																							
Hysteresis	mm		< 0,01																							

### **ELECTRICAL CONNECTIONS**



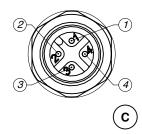
Port1 - Port 2 M12 4P Female D-coded connector connection





M12 Female 4 poles D coded connector (Port1 – Port 2)	Pinout
1	Tx+
2	Rx+
3	Tx-
4	Rx-

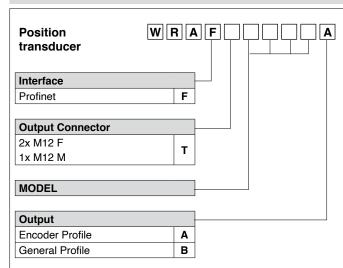
Power Supply M12 4P Male A-coded connector connection



M12 Male 4 poles A coded connector (Power Supply)	Pinout
1	V+
2	NC
3	0V
4	NC

L000X000X000XX

# **ORDER CODE**



Included in the supplySeries WR position transducer

M 18x1.5 (standard)

**Calibration report** 

no report with report

Output

3/4" - 16UNF

- OR 15.4 x 2.1 thread M18 x 1.5

- OR 16.36 x 2.21 thread 3/4" -16 UNF


cod: **GUA064** cod: **GUA065** 

▶ Magnetic cursors must be ordered separately

Es.: WRA-F-T- 0400-A 0-0-0-0-X-0-0-X-0-0-XX

Transducer model WRA-F, Profinet output, encoder profile, 400 mm model

#### **FLOATING CURSOR**



Cursors	
Cursor Diameter 32.8	095
Cursor Diameter 32.8 with 90° slit	096
Cursor Diameter 25.4	097
Floating cursor for liquids with hole diameter 12	098

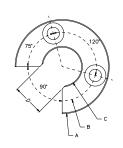
The PCUR095 is supplied with: The PCUR096 is supplied with:

N° 8 Brass nuts M4 N° 4 Brass nuts M4 N° 8 Brass washers D4 N° 4 Brass washers D4 N° 4 Brass screws M4x25 N° 2 Brass screws M4x25

Dimensions	Α	В	С	D	Thickness
PCUR095	20.0	10 E	22.0	-	
PCUR096	32.8	13.5	23.9	11	7.9
PCUR097	25.4	13.5		-	

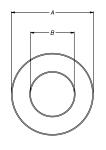
Model		PCUR098
Length A	mm	52.4
Diameter B (hole)	mm	12
Diameter C	mm	44
Material		AISI 316

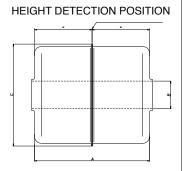
PCUR095



**PCUR096** 

PCUR097





Nota: PCUR098 is supplied with kit PKIT036 for floating cursor for liquids.

## CABLE and CONNECTORS (on request)

Connectors f	or power	supply
--------------	----------	--------

5 pin female connector **CON031** 5-pin female connector, 90° angle **CON041** 

#### Cables for power supply

**CAV011** Straight cable 2m Straight cable 5m **CAV012** Straight cable 10m **CAV013** Straight cable 15m **CAV015** Cable 90° 2m **CAV021** Cable 90° 5m **CAV022** Cable 90° 10m **CAV023** Cable 90° 15m CAV024/CAV280

#### **Profinet connection connectors**

**CON089** Connector M12 Male 4 poles D-coded straight

#### **Profinet connection cables**

Pre-wired cable 5m 2x M12 Male 4 poles D-coded straight **CAV815 CAV816** Pre-wired cable 5m M12 Male 4 poles D-coded straight RJ45 male straight M12 F connector protection cap **TAP1001** 

Note: For further information (order codes, technical specifications, etc.) please contact Gefran or write to: info@gefran.com.

Electrical installation requirements and Conformity certificate are available on our web site: www.gefran.com GEFRAN spa reserved the right to make aesthetic or functional changes at any time and without notice.

