

## GMP343 Carbon Dioxide Probe

For demanding measurements



#### **Features**

- Vaisala CARBOCAP® sensor, a silicon-based non-dispersive infrared (NDIR) sensor
- Single-beam, dual wavelength CO<sub>2</sub> measurement with no moving parts
- Compensation options for temperature, pressure, humidity, and oxygen
- Designed for outdoor use

Vaisala CARBOCAP® Carbon Dioxide Probe GMP343 is an accurate and rugged probe-type instrument for ecological measurements. Typical applications include  $CO_2$  soil respiration, ambient  $CO_2$  monitoring, plant growth chambers, and OEM applications.

#### **Benefits**

- Low power consumption and heat emission
- Compact and lightweight
- Excellent accuracy and stability

GMP343 can output both numerically filtered and raw measurement data, and it can also compensate the measurement with an internal temperature measurement and user-set relative humidity, pressure, and oxygen values.

In combination with an MI70 indicator, GMP343 provides a tool for accurate insitu measurement. MI70 can be used as a display, communication, and data logging device.

Each GMP343 is calibrated using ±0.5 % accurate gases at 0 ppm, 200 ppm, 370 ppm, 600 ppm, 1000 ppm, 4000 ppm, and 2 %. Calibration is also done at temperature points of -30 °C (-22 °F), 0 °C (32 °F), 25 °C (77 °F), and 50 °C (122 °F).

If needed, the customer can recalibrate the instrument using the multipoint calibration (MPC) feature allowing up to 8 user-defined calibration points.

# Technical data

## **Measurement performance**

Measurement range options

0 ... 1000 ppm, 0 ... 2000 ppm, 0 ... 3000 ppm, 0 ... 4000 ppm,

	0 5000 ppm, 0 2 %
Accuracy (excluding noise) at 25 °C (77 calibration with 0.5 % accurate gases w	
0 1000 ppm	$\pm$ (3 ppm + 1 % of reading)
0 2000 ppm - 0 2 % <sup>1)</sup>	±(5 ppm + 2 % of reading)
Noise (repeatability) at 370 ppmCO <sub>2</sub>	
With no output averaging	±3 ppmCO <sub>2</sub>
With 30 s output averaging	±1 ppmCO <sub>2</sub>
Long-term stability (see graph 'GMP343 operating conditions')	
Easy	±2 % of reading <sup>2)</sup> / year
Moderate	±2 % of reading <sup>2)</sup> / 6 months
Harsh	$\pm 2$ % of reading $^{2)}/$ 3 months
Warm-up time	
To full accuracy ±0.5 %	10 min

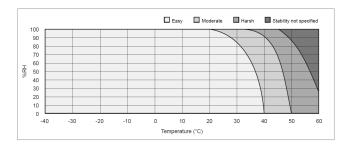
30 min

- Accuracy below 200 ppmCO<sub>2</sub> not specified for 2 % range option.
   Always at least ±10 ppmCO<sub>2</sub>.

To full accuracy

Effect on accuracy with temperature compensation			
CO <sub>2</sub> range options	0 1000 ppm	0 2 000 - 5000 ppm	0 2 %
Temperature °C (°F)	Accuracy (% of rea	ading) <sup>1)</sup>	
+10 +40 (+50 +104)	±1	±1	±2
+40 +60 (+104 +140)	±2	±3	±4
-40 +10 (-40 +50)	±3	±3	±5

Always at least  $\pm 10$  ppmCO $_2$ Temperature compensation is performed by an integrated Pt1000 element.



#### GMP343 operating conditions

Effect on accuracy with pressure compensation		
CO <sub>2</sub> range options	0 1000 ppm	0 2000 - 2 %
Pressure (hPa)	Accuracy (% of read	ding)
900 1050	±0.5	±1
700 1300	±1	±2
Integrated pressure sensor <b>not</b> included in GMP343.		

## Response time (90 %)

#### Diffusion model

Filter attached	Averaging (s)	Response (s)
Yes	0	75
Yes	30	82
No	0	4
No	30	30
Flow-through model		
Gas flow (I/min)	Averaging (s)	Response (s)
Gas flow (I/min) 0.3	Averaging (s)	Response (s) 26
		, ,,
0.3	0	26
0.3	0 30	26 44

## **Operating environment**

Operating temperature	-40 +60 °C (-40 +140 °F)
Storage temperature	-40 +70 °C (-40 158 °F)
Operating humidity	See graph 'GMP343 operating conditions'
Compensated pressure range	700 1300 hPa
Operating pressure	< 5 bar
Gas flow for flow-through model	0 10 liters/min
EMC compliance	IEC/EN 61326-1, Basic environment 1)

Compliance with IEC/EN 61000-4-3: At 3 V/m RF field test within frequency range 300 ... 400 MHz may cause additional deviation of 150 ppmCO<sub>2</sub>.

#### **Inputs and outputs**

Operating voltage	11 36 VDC
Power consumption	Without optics heating : < 1 W With optics heating : < 3.5 W
Digital outputs	RS-485, RS-232
Analog outputs	
Current output range	4 20 mA
Current output resolution	14 bits
Current output maximum load	800 $\Omega$ at 24 VDC, 150 $\Omega$ at 10 VDC
Voltage output range	0 2.5 V, 0 5 V
Voltage output resolution	14 bits (13 bits with 0 2.5 V)
Voltage output minimum load	5 kΩ

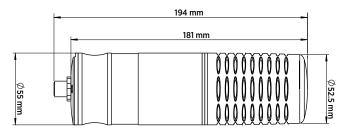
## **Mechanical specifications**

Housing	Anodized aluminium
Filter cover	PC
Cable connector type	8-pin M12
Weight (probe only)	360 g (12.7 oz)
IP rating	
Housing (cable attached)	IP67
Diffusion filter (weather protection)	IP65
Diffusion filter (sintered PTFE)	IP66

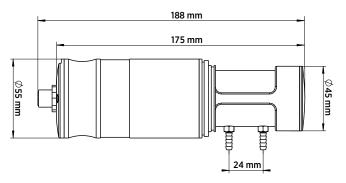
#### **Spare parts and accessories**

Wall mount bracket	GMP343BRACKET
Mounting flange	GMP343FLANGE
Standard diffusion filter (weather protection, IP65) with filter cover	GMP343FILTER
Diffusion filter (sintered PTFE filter, IP66) with filter cover	215521
Calibration adapter (for the diffusion model)	GMP343ADAPTER
Junction box	JUNCTIONBOX-8
Probe cables	
PC connection cable, 2 m (6 ft 7 in)	219687
Interface cable for MI70, 2 m (6 ft 7 in)	DRW216050SP
Soil adapter kit for horizontal positioning	215519
Soil adapter kit for vertical positioning	215520
Cable options	
2 m (6 ft 7 in)	GMP343Z200SP
6 m (19 ft 8 in)	GMP343Z600SP
10 m (32 ft 10 in)	GMP343Z1000SP





GMP343 dimensions (diffusion model)



GMP343 dimensions (flow-through model)

