

Pressure Reducing Valve Manual & Electrically Actuated

The Hydro Instruments pressure reducing valve is used to reduce and control the gas pressure downstream of the valve. Should the downstream pressure exceed the pressure setting the pressure reducing valve will close, shutting off gas feed. Having the pressure reducing valve in the chemical feed line can prevent liquefaction downstream of the valve, protect equipment from excessive pressure and eliminate downstream pressure fluctuations.

Manual Pressure Reducing Valves

Outlet pressure is fixed. Adjustment of the pressure outlet for manual units is accomplished by adjusting a threaded adjustment screw at the top of the PRV.

Electrically Actuated Pressure Reducing Valves

Outlet pressure is fixed. However, electrically actuated units allow for remote closure in either loss of power or alarm conditions. Adjustment of the pressure outlet for electrically actuated units is accomplished by adjusting two locknuts on the actuator ram-shaft.

Specifications

Manual & Electrically Actuated Pressure Reducing ValvesMax. Capacity:16,000 PPD Cl2 or 8,000 NH3		
Max. Pressure:	600 PSI (41 bar)	
Outlet Pressure:	15-45 (1-3 bar)	

Operating Temp.: -15° F (-26° C) to 150° F (65° C)

Connections: 3/4" FPT or 1" FPT inlet/outlet 1/4" FPT for vent

Mounting: Inline or wall mounted with bracket

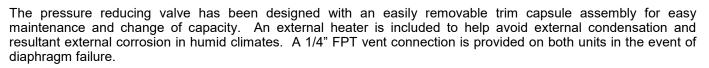
External Heater 120VAC or 240VAC, 25W Power:

Electrically Actuated Pressure Reducing Valves Actuator Power: 120VAC or 240VAC

Relay: SPDT, 22 Amps

Materials of Construction & Design

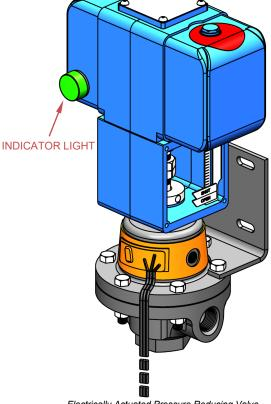
- Machined carbon steel bodies (Nickle plated)
- Halar (ECTFE) double diaphragm
- Teflon (PTFE) trim valve seat
- Kynar (PVDF) trim valve stem
- Actuator—Aluminum mounting frame and enclosure



Electrically actuated units have a green LED indicator light that shows if the unit is powered. Upon loss of power or alarm, electrically actuated pressure reducing valves will automatically close within 5.5 seconds.



600 Emlen Way, Telford, PA 18969 🔵 Telephone: (215) 799-0980 🔵 Fax: (215) 799-0984 US Toll Free: (888) 38-HYDRO • www.hydroinstruments.com • sales@hydroinstruments.com

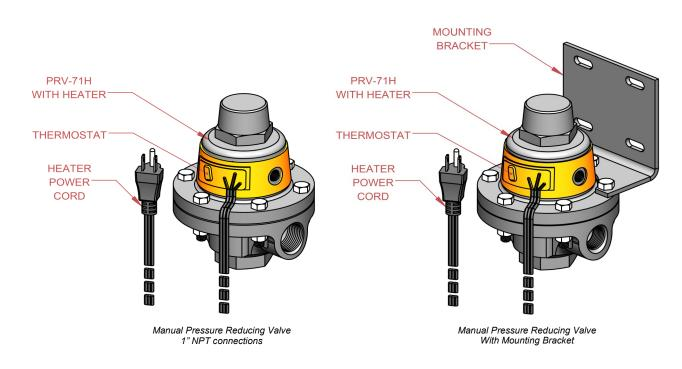


Electrically Actuated Pressure Reducing Valve with Wall Mounting Bracket



Ordering Information

Model No.	PRV-71H-	
Position	Feature	Description
A. Gas Type	CL2	Chlorine (Cl ₂)
	NH3	Ammonia (NH ₃)
	SO2	Sulfur Dioxide (SO ₂)
B. Capacity	2	8,000 PPD Chlorine or Sulfur Dioxide (4,000 PPD Ammonia.)
	3	12,000 PPD Chlorine or Sulfur Dioxide (6,000 PPD Ammonia.)
	4	16,000 PPD Chlorine or Sulfur Dioxide (8,000 PPD Ammonia.)
C. Operation	0	Manually operated
	1	Electrically actuated (120 VAC 50/60 Hz w/ Green LED indicator light.)
	2	Electrically actuated (240 VAC 50/60 Hz w/ Green LED indicator light.)
D. Wall Mounting Bracket	0	None
	1	Included
E. Connection Size	1	3/4" NPT inlet/outlet
	2	1" NPT inlet/outlet
F. External Heater Power	1	120 VAC 50/60 Hz, 25 W
	2	240 VAC 50/60 Hz, 25 W





600 Emlen Way, Telford, PA 18969 • Telephone: (215) 799-0980 • Fax: (215) 799-0984 US Toll Free: (888) 38-HYDRO • www.hydroinstruments.com • sales@hydroinstruments.com