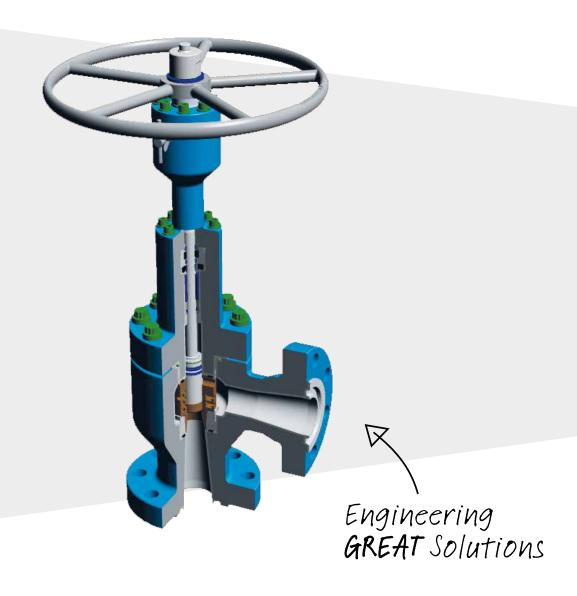


100DPC



- Multi-trim DRAG® production choke valve
- Optimised for on-shore and off-shore applications





100DPC

Located at the wellhead, where the well-fluid is first extracted from the field, the production choke valve is arguably the most severe service application in the oil and gas industry. It is essential for providing controlled pressure for downstream processes and needs to handle some of the most difficult fluids and conditions in the entire oil and gas process chain.

With the 100DPC production choke valve, IMI CCI have standardised a product range to maximise valve service life and minimse total valve life cycle costs by addressing the specific severe service concerns which apply to this arduous application, including the following:

- > Multi-phase fluid which can make accurate sizing difficult
- > High pressure drop which leads to high kinetic energy levels, which causes erosion, vibration and noise
- > Potential for high solid content which leads to further erosion issues and potentially clogging
- > High concentrations of acids (H2S, CO2), chlorides and chemicals which can cause corrosion issues
- > Long field life with large variation of inlet pressures which subsequently require a wide range of CV's to maintain flow rates



Actuated version with guaranteed self-locking function



The 100DPC production choke valve, addresses the application-specific concerns above by incorporating the following aspects into the product design:

- > Erosion, vibration and noise are symptoms of high kinetic energy levels. Guarantees optimum wear resistance in erosive conditions due to energy & velocity control with multi-stage & multi path DRAG® trim technology
- > Key trim components are produced from solid tungsten carbide for additional erosion resistance
- > To address corrosion, all wetted surfaces on pressure boundary parts are weld overlayed with Inconel 625. In addition, all internal wetted metallic parts are made out of Inconel 718 as standard. No elastomeric seals used apart from the stem packing

- > Large, expanding flow passages are used to allow the valve to handle solids and dirty fluids while minimising the potential for clogging
- > Characterised trim possible to maximise CV range. Also, trims are available in single and multi-stage configuration. Interchangeability of parts guaranteed
- > The design of internals and packing arrangements are optimised for easy maintenance and no components are screwed or welded to the pressure boundary parts



Performance data

Materials

Body / bonnet AISI 4130 60K/ASTM

A182 F22 60K with 3.0 mm inconel 625 weld

overlay

Trim 718 nickel alloy with solid

tungsten carbide

Material Classes

API material class HH as standard. Other

classes available on request

Pressure Drop

Up to 600 bar pressure drop

Pressure rating and sizes

ANSI 1500 - 2500: 1-1/2", 2", 3", 4", 5",

6" 8", 10"

API 5000 - 10000: 1-13/16", 2-1/16",

2-9/16, 3-1/8", 3-1/16", 4-1/16", 5-1/8", 7-1/16", 9"

Temperature rating

Design temperature: -46°C to 150°C

Quality level

Standard: ASME B16.34; API

PSL2; API PSL3 & API PSL3(G); NACE MR0175

Optional PSL4 on request

Shut-off class

Standard: ANSI/FCI Class IV &

Class V

Actuator types

Standard: Manual handwheel &

electric motor operated

Optional: Pneumatic; hydraulic

Special configurations on request

Actuated or manual operation

> Manual Handwheel

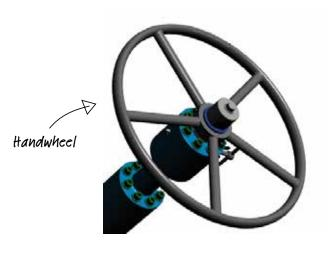
- External grease port lubricates threads and bearings.
- Stem lock maintains set position.
- Anti-rotation keys convert rotation from the drive bushing into linear movement.
- Mechanical stroke indication as standard with excellent accessibility with high resolution.

> Electric Actuation

- Standardisation of electric actuation completed.
- Actuator gear unit designed to guarantee self-locking function.
- Available compliant with end-user specifications.

> Other Options

- Low power electric, hydraulic, electro-hydraulic actuation methods are available on request.
- Full range adjustable mechanical travel stop available on request.





Certification

- > Quality ISO 9001
- > Metallurgy NACE MR0175
- > Function API PR-2
- > Fugitive Emission ISO 15848-1/2
- > Fire-Safe API 6FA
- > Hazardous Area IEC Ex/ATEX/FM/C SA

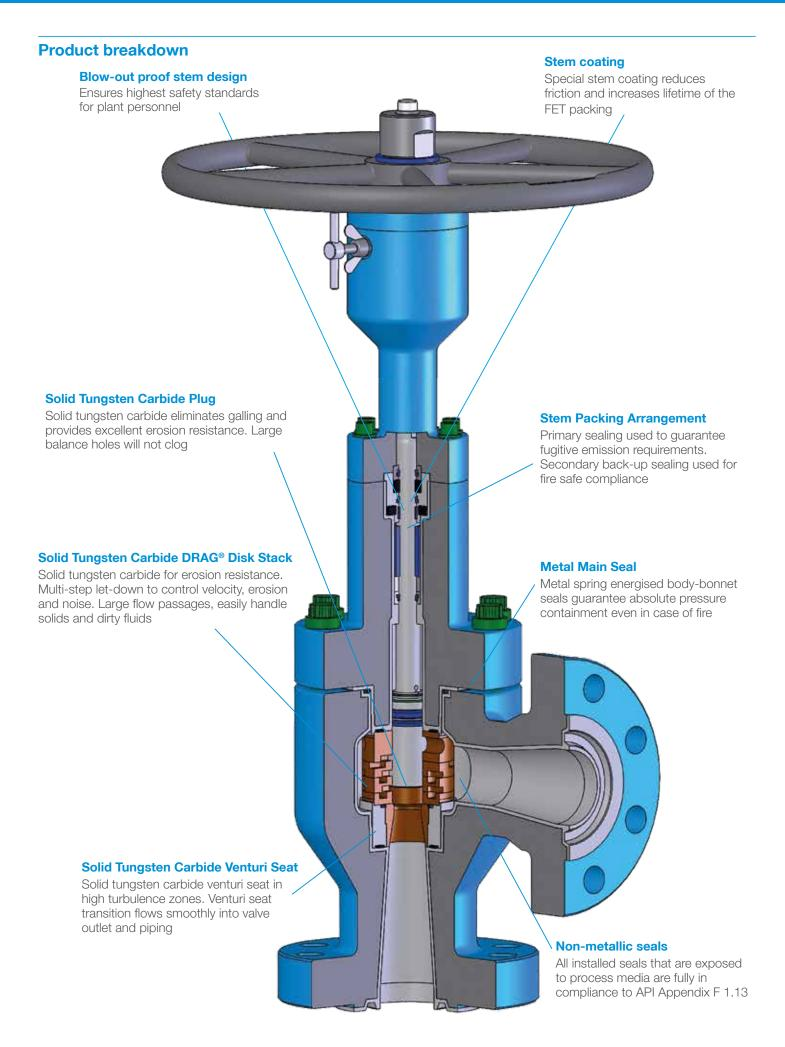












Americas

imiccisales.americas@imi-critical.com

IMI CCI Brazil

Sao Paulo Brasil

Tel: +55 11 2691 3361

IMI CCI Houston

Texas USA

Tel: +1 832 467 7200

IMI CCI RSM

California

Tel: +1 949 858 1877

Asia-Pacific

imiccisales.apac@imi-critical.com

IMI CCI Australia

Melbourne Australia

Tel: +61 3 9213 0800

IMI CCI Japan

Kobe Japan

Tel: +81 78 322 1220

IMI CCI Korea

Paju-si Korea

Tel: +82 31 980 9800

IMI CCI Malaysia

Kuala Lumpur Malaysia

Tel: +60 3 6412 3500

China

imiccisales.china@imi-critical.com

IMI CCI China

Shanghai PR China

Tel: +86 21 3973 8000

Europe

imiccisales.europe@imi-critical.com

IMI CCI Austria

Wien Austria

Tel: +43 1 869 27 40

IMI CCI Brno

Brno

Czech Republic

Tel: +420 511 188 288

IMI CCI Italy

Milano Italy

Tel: +39 02 4345 8611

IMI CCI Sweden

Säffle Sweden

Tel: +46 533 689 600

IMI CCI Switzerland

Balterswil Switzerland

Tel: +41 52 264 9500

IMI CCI United Kingdom

Manchester

UK

Tel: +44 (0)161 655 1680

India

imiccisales.india@imi-critical.com

IMI CCI Bangalore

Bangalore

Tel: +91 80 4030 3500

IMI CCI SriCity

Andhra Pradesh

India

Tel: +91 85 7639 8000

Middle East and Africa

imiccisales.mea@imi-critical.com

IMI CCI Dubai

Dubai

United Arab Emirates

Tel: +971 4 807 3111

IMI CCI South Africa

Witbank South Africa

Tel: +27 13 697 3305

Other

imicci.sales@imi-critical.com

imicci.sales@imi-critical.com

IMI Critical Engineering

Lakeside, Solihull Parkway Birmingham Business Park Birmingham B37 7XZ United Kingdom

Tel: +44 (0)121 717 3700 Fax: +44 (0)121 717 3701 www.imi-critical.com

