COMPACT DIGITAL PUMP LOAD CONTROL MODEL PMP-25



WHAT ARE YOU DOING **TO PROTECT YOUR PUMP?**

PROTECT AGAINST

- Dry Running Cavitation
- Overload
- Bearing Failure



UNIQUE RANGE FINDER TOROID

MAKES INSTALLATION EASY

- One Sensor For Capacities From Fractional up to 50HP
- Use Optional Current Transformers for Big Motors

PUMP LOAD CONTROLS MONITOR TRUE MOTOR POWER

DETECT LOSS OF LOAD

- Dry Running
- No Prime
- Cavitation

DETECT OVERLOAD

- Jammed Impeller
- Bad Bearings

COMPACT DIGITAL PUMP LOAD CONTROL MODEL PMP-25



TRUE POWER LOAD DISPLAY

Versatile - Can Display

- % of Full Load
- Horsepower
- Kilowatts

EASY FRONT PANEL SETUP

- See all of your settings with a touch of a button
- Optional Lockout Switch Rear switch disables "ENTER" button

RUGGED ENCLOSURE

Designed to fit in many places

- On Starter Door
- On Betrig Raceway
- Panel Mount With Bezel Kit
- On Wall With Standard Outlet Box Kit

4-20 MILLIAMP ANALOG OUTPUT

Send load information to

- Computers
 - Chart Recorders
 - Data Loggers

2 ADJUSTABLE SET POINTS

Low Trip - When load is below the Low Trip, the built-in relay will trip.

- Dry Running
- Loss of Prime
- Plugged or Closed Inlet or Outlet **High Trip** When the load is above the High-Trip, the built-in relay will trip.
 - Jammed Impeller
 - Bearing Failure

FILTER OUT NUISANCE TRIPS

- Adjustable Digital On-Delay Timers - Trip won't activate until the selected delay time is exceeded
- Adjustable Digital Start-up Timer - No false trips while motor is starting or stopping

3 WAYS TO RESET

Local - Button on Control **Remote** - With Low Current Switch or Relay **Automatic** - With Jumper

Latching Relays - You choose when to reset

2-Form C Relays - Give you both Normally Open and Normally Closed Contacts

COMPACT

Only 3 1/4" x 6 1/4" x 2"

FREE 30 DAY TRIAL AVAILABLE

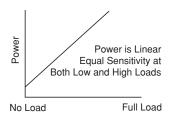
Model PMP-25 \$750 IMMEDIATE SHIPMENT

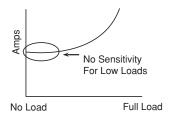
- * Add \$75 For Current Transformer for Motors Larger than 50 HP
- * Optional Lockout Switch \$50
- * Specify Bezel Kit for Panel Mount
- * Specify Outlet Box Kit for Wall Mount

MONITORING PUMP HORSEPOWER TELLS YOU WHAT'S HAPPENING TO THE FLUID



WHY MONITOR POWER INSTEAD OF JUST AMPS?






SPECIFICATIONS

Enclosure	Glass-filled Polycarbonate (3 1/4" x 6 1/4" x 2") (83mm x 160mm x 54mm)	Timers	Start-up – 0-999 sec. (16.7 min.) adjustable Low Trip Delay – 0-999 sec. (16.7 min.) adjustable High Trip Delay – 0-999 sec. (16.7 min.) adjustable
Mounting Options	On door Panel mount with Bezel Kit* On wall with Outlet Box Kit* *Specify when ordering	Relay Outputs	(2) Form C 3 AMP @ 300 VAC or 1/8 HP @ 240 VAC Latch when tripped
Wiring	Unpluggable Terminal Strips on Rear	Analog Outputs	4-20MA powered by the Control, 500 OHM maximum connected impedance
Load Display	.4" LED 3 Digit	Response Time	500 Milliseconds
Capacity	To 50 HP directly through Toroid To 500 HP with external Current Transformer & Toroid Change capacity with dip switches	Temperature	O° C - 55° C
		Power Consuption	10 VA

RANGE FINDER TOROID





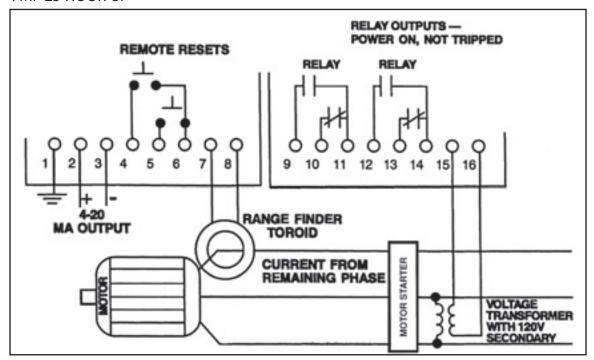
PUMP LOAD CONTROL MODEL PMP-1701

- Large Bright LED Load Display
- Rugged Design
- 2 Adjustable Set Points
- 4-20MA Output
- Trip Delay and Start-Up Delay Timers



TYPICAL CONNECTIONS

PMP-25 HOOK-UP



Complete installation information available at loadcontrols.com

VARIABLE FREQUENCY POWER

MEASURING POWER ON THE OUTPUT OF A VARIABLE FREQUENCY DRIVE IS A SPECIAL CASE





- Voltage and Current Transformers do not work at low frequencies
- The waveform on both the input and output of a drive is distorted

The Universal Power Cell uses Hall Effect sensors that are not affected by odd waveshapes or frequencies. Also, no Voltage or Current Transformers are used.

The UPC is field scalable to match your pump motor. Complete information at loadcontrols.com.

The PMP-25V Pump Load Control takes the 0-10 volt load signal from the UPC, displays the Pump Load, and has the Set Points, Timers and Relay and Analog Outputs.