



Data Sheet

H1 Bent Axis Variable Motor Size 060 cm³

For more than 40 years, Danfoss has been developing state-of-the-art components and systems for mobile machinery used in off-highway operations around the world.

We have become a preferred supplier by offering the best of what really matters: The hardware inside your vehicle application.

H1 - our new generation of servo-controlled hydrostatic pumps and bent axis variable motors is no exception.

The H1 product is built around an advanced control and available in a wide range of displacements. It is designed for quality and reliability and offers expanded functionality, greater total efficiency, and easy installation.

All H1 control and sensor options are PLUS+1[®] Compliant. PLUS+1[®] allows you to rapidly develop and customize electronic machine control. It opens up the future by combining machine controls and diagnostics in an integrated operating network.

Features

Designed for quality and reliability

- Proven and optimized 9 piston rotating group
- Single piece housing
- Electric components with IP67 & IP69K rating

Installation and packaging benefits

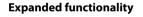
- · Optimized for shortest length
- Standardized connector interface
- Integrated loop flushing device
- Radial or axial high pressure ports

Greater total efficiency

- Minimized losses
- Improved at high flow conditions

Wide range of controls

- Electric Two-position Control
- Electric Proportional Control
- Hydraulic Two-position Control
- Hydraulic Proportional Control
- Pressure Compensator Override
- Proportional Pressure Compensator Override
- Brake Pressure Defeat option
- Common controls across the entire motor family
- PLUS+1[®] Compliant control and sensor options



- Zero degree capability together with a high performance 32 degree maximum angle
- Enhanced control functions with proportional controls de-energized at minimum or maximum displacement
- Optional integrated speed sensor with
 - Dual redundant speed sensing
 - Direction indication
 - Temperature sensing
 - Wire fault detection

Comprehensive technical literature online at *powersolutions.danfoss.com*

© Danfoss | May 2017

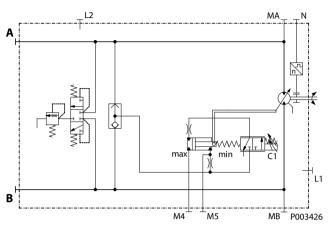




Technical specifications

| Weight | SAE ISO 3019/1 | 29.8 kg [65.8 lb] |
|--------------------|------------------------|------------------------------|
| | DIN ISO 3019/2 | 28.3 kg [62.5 lb] |
| Output speed rated | Max. displacement | 3600 min ⁻¹ (rpm) |
| | Min. displacement (6°) | 5900 min ⁻¹ (rpm) |
| | 0° displacement | 6600 min ⁻¹ (rpm) |
| Max. output speed | Max. displacement | 4500 min ⁻¹ (rpm) |
| | Min. displacement (6°) | 7250 min ⁻¹ (rpm) |
| | 0° displacement | 7950 min ⁻¹ (rpm) |
| System pressure | Working | 450 bar [6527 psi] |
| | Maximum | 480 bar [6960 psi] |
| | Min. low loop | 7.5 bar [109 psi] |
| Case pressure | Rated | 3 bar [44 psi] |
| | Max. | 5 bar [73 psi] |
| | Min. | 0.3 bar [4 psi] |

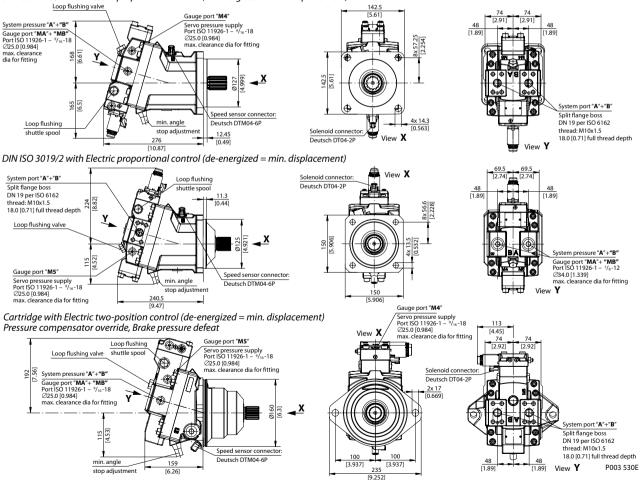
Schematic



H1B with Electric Proportional Control (De-energized = max. displacement)

Dimensions

SAE ISO 3019/1 with Electric proportional control (de-energized = max. displacement)



Danfoss can accept no responsibility for possible errors in catalogues, brochures and other printed material. Danfoss reserves the right to alter its products without notice. This also applies to products already on order provided that such alterations can be made without changes being necessary in specifications already agreed. All trademarks in this material are property of the respective companies. Danfoss and the Danfoss logotype are trademarks of Danfoss A/S. All rights reserved.