

**Reliable** Products **Trustworthy** People

## SG1000D Valve Position Sensor

Slide Gate & Valve Position

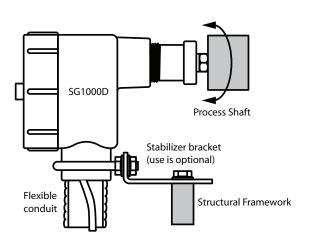
#### **Key Features**

- Valve position feedback 0° up to 359°
- Precisely measures valve shaft rotary movement
- · Works on powered or manually driven valve shafts
- · Retains valve position in the event of a power loss
- Interface with PLC or optional PM 500 Remote Display Unit
- Class I, Div I (C, D) Class II, Div I (E, F, G)



The SG1000D is a complete position monitoring system housed in a compact and explosion proof enclosure. It is an encoder-based position sensor providing a 4-20 mA output and is used to measure a rotary process such as a valve position having a clockwise or counter-clockwise rotary movement. The SG1000D works on rotary processes having a full-scale sweep as small as 15 degrees (fully-closed to fully-open), up through those having a full-scale sweep as large as 359 degrees.

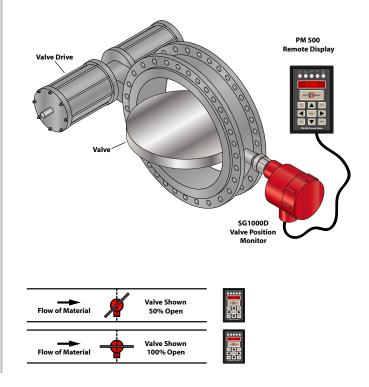
The optional PM500 Remote Display can provide +24 VDC power to the SG1000D, it can display the SG1000D's valve position proportional 4-20 mA signal in desired units, typically 0% to 100%. The PM500 also has two relays and a 4-20 mA proportional output.





### **Principle of Operation**

The SG1000D has two modes: calibration and normal operating. After installation, a simple calibration procedure is used to program the SG1000D with the encoder values corresponding to the valve's fully-closed and fully-open position limits. Once programmed, the SG1000D outputs a 4 mA DC signal when the valve is in the fully-closed position, and outputs a 20 mA DC signal when the valve is in the fully-open position. When the valve is at any mid-span position (between fully-closed and fully-open) the SG1000D outputs a signal that is proportionally between 4 and 20 mA.





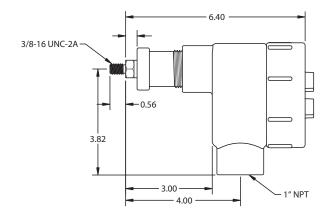


Reliable Products Trustworthy People

# SG1000D Valve Position Sensor

Slide Gate & Valve Position

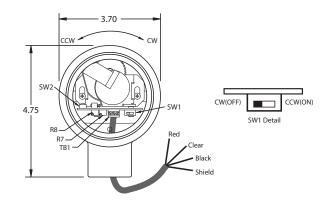
#### SG1000D Dimensions



## **SG1000D Specifications**

Input Power			
Voltage	24 VDC ± 10%		
Output			
Туре	4-20 mA standard		
General Specificat	eneral Specifications		
Calibration Span	Minimum: 15° or 1/24th turn Maximum: 359° or 1 turn		
Resolution	0.2% to 5% dependent upon calibration span		
Installation	Center drill and tap the shaft to a depth of 0.625" for a 3/8" - 16 UNC thread. The use of a stabilizer bracket is recommended, but may not be required in all applications.		
Operating Temperature	-40 °C to + 65 °C (-40 °F to 149 °F)		
Terminal Block Wiring	10 feet of 3-conductor shielded cable - standard TB1-1 Red = Supply TB1-2 Clear = 4-20 mA TB1-3 Black = Ground Shield Wire		
Material	Cast Aluminum		
Enclosure Rating	NEMA 4X		

Specifications subject to change without notice.



## Ordering

All models come with a standard bracket for mounting.

Model Description	Part Number
SG1000D Valve Position Sensor	800-010300

#### Options

Optional remote slide gate display.

Options	Part Number
PM 500, 115 VAC	800-004300
PM 500, 230 VAC	991-000020
PM 500, 2 Relays	991-000021
PM 500, Analog Output	991-000023

### Customization

If one of our standard products does not meet your specifications, please call one of our applications specialists. Many of our products can be customized to fit specific needs.

### **Additional Information**

See SG1000D Installation and Operating Manual for complete details, specifications, and programming instructions.

ES253 Rev D © 2018 Electro-Sensors, Inc. All rights reserved.

