# **GEFRAN**

# 4T 96

#### TEMPERATURE INDICATOR with CONFIGURABLE INPUT



#### Main features

- Faceplate configurable input
- · Protected by a personal code
- Configurable by a serial link
- Transmitter power supply incorporated
- Custom thermocouple linearisation available
- Internal linearisation for engineering units
- Labels provided for the most common physical units

## Main applications

- Extrusion lines
- Rubber presses
- Test benches
- · Food processing equipment
- Thermometry
- Hygrometry

#### **GENERAL**

Microprocessor based indicator in both 96x48 (1/8 DIN) formats manufactured with SMT.

The instrument have a lexan membrane faceplate (guaranteed to IP65) which has 3 keys, a 3 / 4 digit display.

The input signal can be selected from a wide range of sensors:

- Thermocouples of type J, K, R, S, T, B. E. N. L GOST, U. G. D. C
- Resistance thermometers Pt100, JPt100: 2/3 wire
- PTC and NTC themistors
- Linear inputs 0 to 60/12 to 60mV,
  0 to 20/4 to 20mA,
  0 to 10/2 to 10/0 to 5/1 to 5/0 to 1/0,
  2 to 1V

The selection is made using the faceplate keys and correct input contact.

No external shunt or adapter is required.

The programming of the instrument is made easy by grouping the parameters in function blocks and by a simplified data entry menu.

The configuration can be simplified even further using the PC programming

kit made up of a connection cable and a menu guide program that runs under windows (see data sheet cod. WINSTRUM).

A configurable personal software protection code (password protection) can be used to restrict the levels of editing and displaying the configuration parameters.

#### TECHNICAL DATA

## **I**NPUTS

Accuracy 0,2% f.s. ±1digit. Sampling time 120msec for temperature sensors, configurable for linear inputs down to a minimum of 15msec with reduction of the resolution to 4000 steps.

Configurable decimal point position for linear inputs, for TC, RTD, PTC and NTC inputs, only one decimal digit is allowed in the maximum display range of -199.9 to 999.9 (4 digit display) and -99.9 to 99.9 (3 digit display with sign) with indication of open circuit thermocouple or RTD, PTC or NTC in open or short circuit, indication of over- and under-range for linear inputs.

# TC - Thermocouple (4 digit)

(	
j	0 to 1000°C / 32 to 1832°F
K	0 to 1300°C / 32 to 2372°F
R	0 to 1750°C / 32 to 3182°F
S	0 to 1750°C / 32 to 3182°F
Т	-200 to 400°C / -328 to 752°F
В	44 to 1800°C / 111 to 3272°F
E	-100 to 750°C / -148 to 1382°F
N	0 to 1300°C / 32 to 2372°F
L-GOST	0 to 600°C / 32 to 1112°F
U	-200 to 400°C / -328 to 752°F
G	0 to 2300°C / 32 to 4172°F
D	0 to 2300°C / 32 to 4172°F

C 0 to 2300°C / 32 to 4172°F

**custom** -1999 to 9999

# TC - Thermocouple

(3 digit + sign)

J 0 to 999°C / 32 to 999°F
K 0 to 999°C / 32 to 999°F
R 0 to 999°C / 32 to 999°F
S 0 to 999°C / 32 to 999°F
T -200 to 400°C / -328 to 752°F

B not available

E -100 to 750°C / -148 to 999°F
N 0 to 999°C / 32 to 999°F
L-GOST 0 to 600°C / 32 to 999°F
U -200 to 400°C / -328 to 752°F
G 0 to 999°C / 32 to 999°F
D 0 to 999°C / 32 to 999°F
C 0 to 999°C / 32 to 999°F

**custom** -999 to 999

## RTD (2 or 3 wire)

(4 digit)

PT100 -200 to 600°C / -328 to 1112°F JPT100 -200 to 600°C / -328 to 1112°F

#### (3 digit + sign)

PT100 -200 to 600°C / -328 to 999°F JPT100 -200 to 600°C / -328 to 999°F

#### PTC

990Ω, 25°C -55 to 120°C / -67 to 248°F

### NTC

1KΩ, 25°C -10 to 70°C / 14 to 158°F

#### DC - Linear

With scale configurable within the limits:

-1999 to 9999 (4 digit);

-999 to 999 (3 digit + sign)

0 to 60mV / 12 to 60mV

0 to 10V / 2 to 10V

0 to 5V / 1 to 5V

0 to 1V / 0,2 to 1V

0 to 20mA / 4 to 20mA

Input impedance: for voltage signals

Ri > 1M $\Omega$  f.s. 60mV and 1V, Ri > 10K $\Omega$  f.s. 5V and10V. For current signals Ri = 50 $\Omega$ 

32-segment configurable linearisation can be used.

# POWER SUPPLY

Standard:

100 to 240Vac/dc ± 10% max 18VA

optional:

11 to 27Vac/dc ± 10% max 11VA

50/60Hz, Protected by an internal fuse (not replaceable by the operator).

# POWER SUPPLY TRANSMITTER

24V  $\pm$ 10% unstabilised, 50mA 15V for transmitter, 50mA 1,2V for potentiometer > 100 $\Omega$ 

#### **AMBIENT CONDITIONS**

Working temperature range: 0 to 50°C Storage temperature range: -20 to 70°C Humidity: 20 to 85%Ur non-condensing

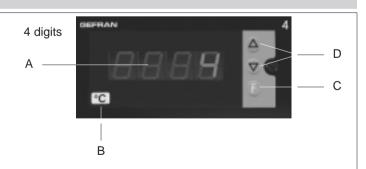
#### **WEIGHT**

280g in the complete version

## **FACEPLATE DESCRIPTION**

A - PV display: indication of process variable; 20mm for 3 digit; 14mm for 4 digit; Red LED display

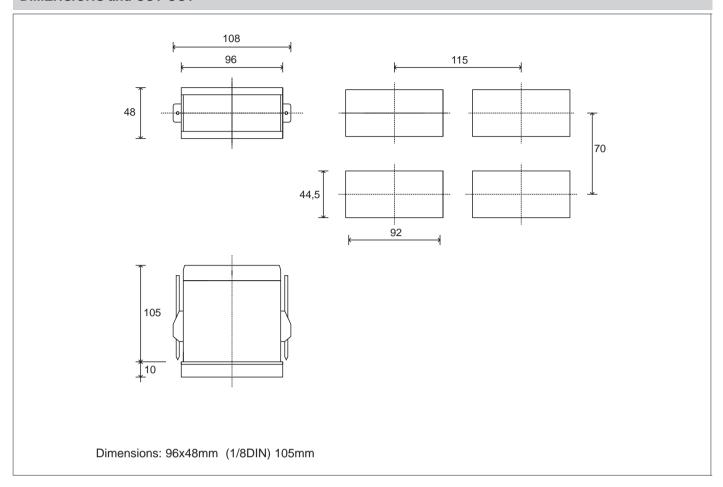
- B Label for engineering units
- C "Function" key
- D "Raise" and "Lower" keys



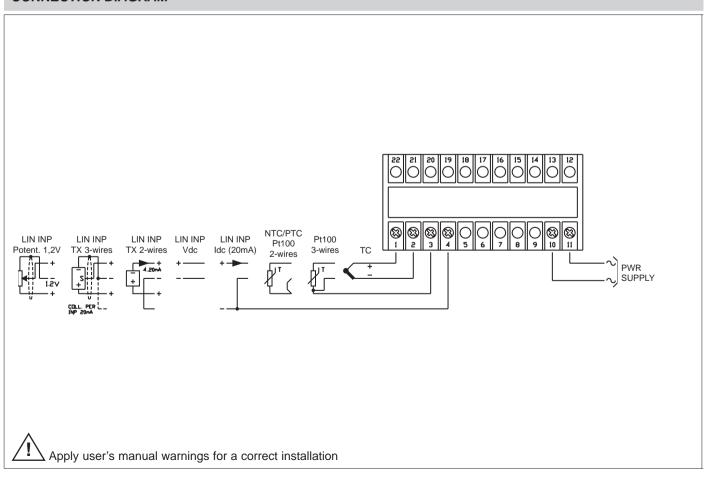


IP65 faceplate protection

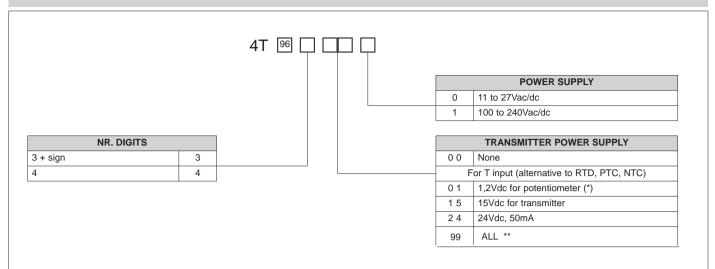
## **DIMENSIONS and CUT-OUT**



# **CONNECTION DIAGRAM**



### **ORDER CODE**



(\*) R77 for version with potentiometer input (Rinput >  $10M\Omega$ )

\*\* Selectable (standard 24Vdc)

Please, contact GEFRAN sales people for the codes availability.

GEFRAN spa reserves the right to make any modification of the design or function, at any moment without prior notice



Conformity C/UL/US File no. E198546



The instrument conforms to the European Directives 2004/108/CE and 2006/95/CE with reference to the generic standards: **EN 61000-6-2** (immunity in industrial environment) **EN 61000-6-3** (emission in residential environment) **EN 61010-1** (safety)

