

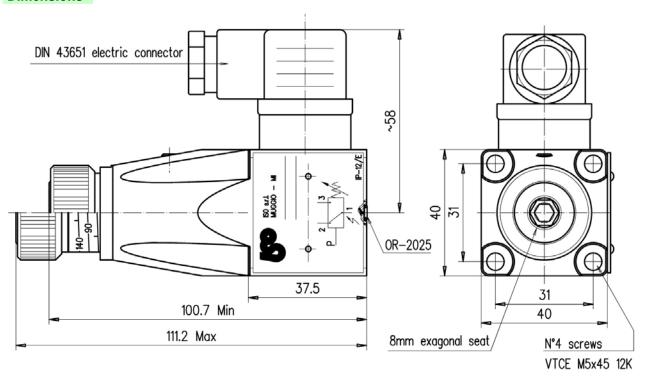
Characteristics

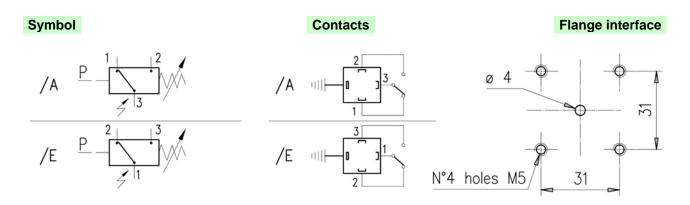
TYPE	SETTING RANGE	MAX WORKING PRESSURE	REPEATABILITY	WEIGHT
IPN-035	6-35 bar		< ± 1% of setting	0.65 Kg.
IPN-080	10-80 bar	350 bar		
IPN-160	12-160 bar			
IPN-250	15-250 bar			
IPN-350	30-350 bar	650 bar		
IPN-630	50-630 bar			

Description

Piston operated, fixed differential, electro-hydraulic pressure switch equipped with electric contact in exchange. When pre-set pressure is achieved, the piston actuates a microswitch. The setting adjustment is achieved by means of a scaled handwheel.

Dimensions



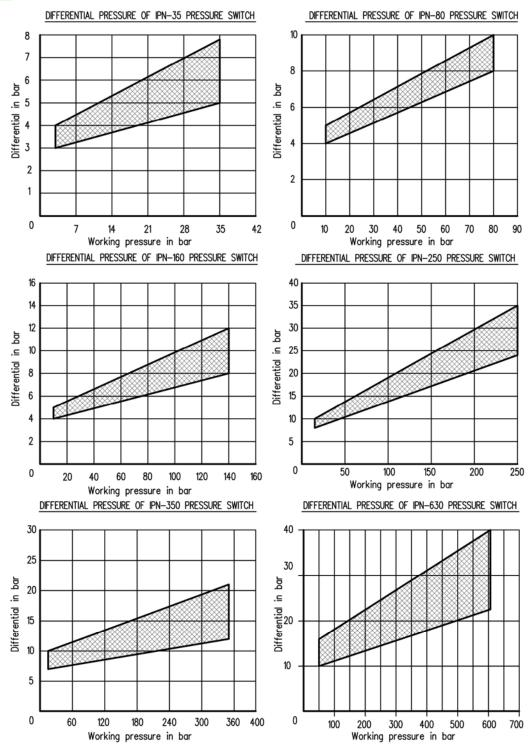




Electric characteristics

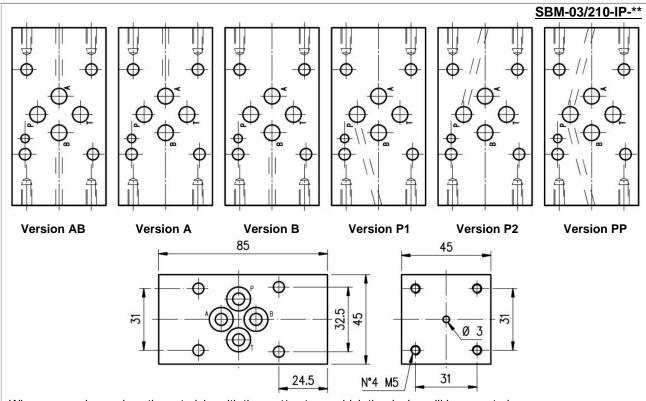
Voltage (V)	125 AC	250 AC	30 DC	150 DC	
Max current (Resistive load)	7 Amp.	5 Amp.	5 Amp.	0.2 Amp.	
Max current (Inductive load) Cos ϕ = 0.4	4 Amp.	2 Amp.	3 Amp.	0.02 Amp.	
Connection frequency Max. 120 cycles/min					
Protection	IP-65				
Direct current with inductive load	It is suggested to provide an arching contact				
Contact resistance	15 mΩ				

Diagram

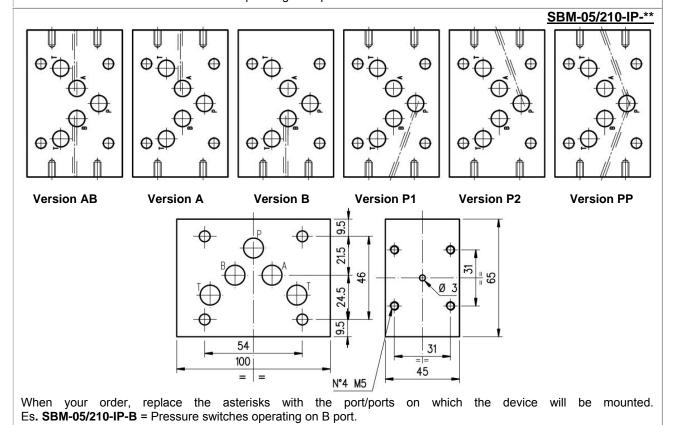




Adaptors

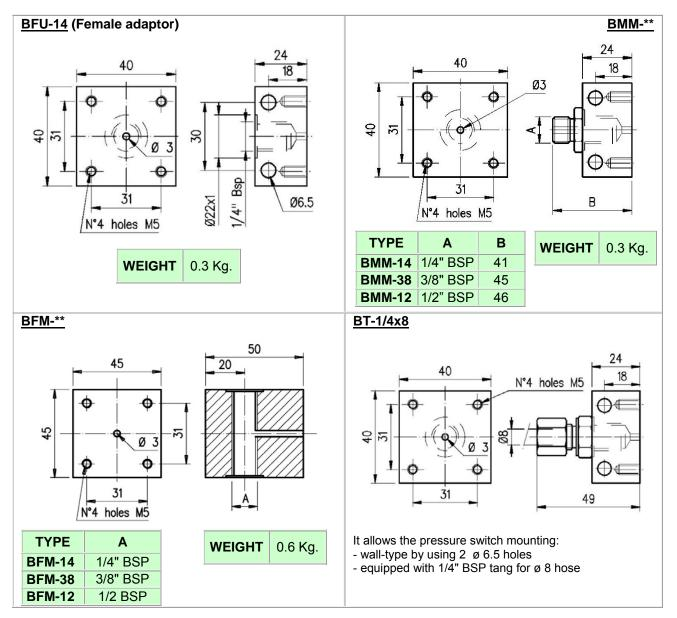


When your order, replace the asterisks with the port/ports on which the device will be mounted. Es. **SBM-03/210-IP-B** = Pressure switch operating on B port.



3/4 G03 12/13

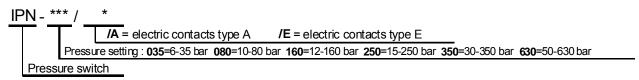




Installation rules

- The pressure switches type IPN can be mounted in any position
- Fluid to be used: hydraulic oil in compliance with DIN 51524 rules, viscosity between 30 and 100 mm²/s (cSt) at 40°C
- Recommended filtration of 25µ
- Hydraulic fluid temperature: from -20° to +75°C

Ordering code



The product has not to be used as safety device as stated in Article 1, paragraph 2, letter D of Legislative Decree N° 93 dated 25/02/2000.

The component has been designed and manufactured meeting the requirements stated in Directive 97/23/CE (Legislative Decree N° 93/00).

The component is included in the category provided in Article 3, paragraph 3, for which it can be commercialized without CE marking.

4/4 G03 12/13