Surface-mounted luminaire

MACH LED - MTAL 2 S 112567054-00463698



fitted with

work equipment connected load power consumption luminous flux luminous efficacy light distribution system of protection class of protection technology usage luminaire body lamp cover weight (net) mains supply

fastening dimension special features Waldmann W

ENGINEER OF LIGHT.

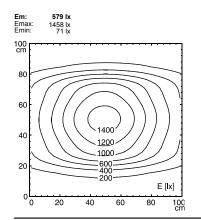
2 x Light-emitting diode light colour neutral white without 24 V; DC approx. 12 W approx. 800 lm approx. 67 lm/W direct IP 67 Ш switchable external aluminium, anodised, aluminium coloured anodised screen, clear approx. 0.5 kg built-in plug RSFM 4/0.5M lamp bracket (accessory), pipe clamp (accessory) A=357mm angle of radiation 50°



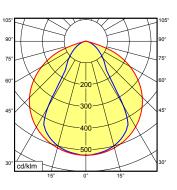
RSFM 4/0.5M

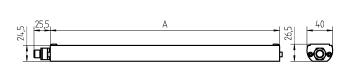
illuminance





luminous intensity





Errors and technical changes excepted. Images can vary from original. Photometric and electrical data may vary due to component tolerances.