



Screw-in RTD temperature probe with plug connector

- For temperatures from -50 to +270 °C (temporarily up to 300 °C)
- · Vibration-resistant construction
- Application areas: commercial vehicles, construction and agricultural machinery, engines, compressors, and railway technology
- · Different plug connectors; locked against contact
- Protection type up to IP67 / IP69 according to DIN EN 60529 (IP69K according to DIN 40050)

Even under pressure, screw-in RTD temperature probes in the VIBROtemp series enable reliable temperature measurements in commercial vehicles, construction machinery, agricultural machinery, engines, compressors, and in railway technology.

The vibration-resistant construction achieves excellent long-term stability even in tough operating conditions.

Different plug connections are available to suit the specific application area. When plugged in, protection type IP67 / IP69 according to DIN EN 60529 or IP69K according to DIN 40050 is fulfilled.

The protection tube is reduced to 4 mm, which enables short response times.

The measuring insert is a Pt100 temperature sensor according to DIN EN 60751, class B in twowire circuit as standard. Versions with Pt500 or Pt1000 as well as PTC or NTC temperature sensors are also possible.



Approvals / approval marks (see "Technical data")









Technical data

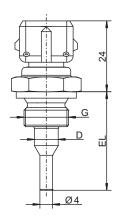
Basic types	902040/10: AMP plug connector (Junior Power Timer), IP67				
	902040/12: Machine connector M12 × 1, IP67				
	902040/15: Bayonet connector according to DIN 72585, IP69 / IP69K				
	902040/17: Bosch compact connector 1.1, IP69/IP69K				
Process connection	Thread M14 × 1.5 (standard), more upon request				
Protection tube	Stainless steel or brass				
Measuring insert	Pt100 / Pt500 / Pt1000 temperature sensors according to DIN EN 60751, class B in two-wire circuit, more upon request				
Protection type (when plugged in)	IP67 / IP69 according to DIN EN 60529 (IP69K according to DIN 40050), see technical data for "Basic Types"				
Response times	In water with a flow velocity of 0.4 m/s \emptyset 4 mm: $t_{0.5}$ = 1.2 s, $t_{0.9}$ = 6 s				
Accessories	Coupling for each basic type (see data sheet 909760)				
Variable features	Insertion length				
(special version)	Protection tube diameter				
	Wall thickness				
	Process connection (thread type)				
	Thread undercut (DIN 3852 standard, form A)				
	Protection tube material				
	Measuring insert				
	Extension tube				
	Connector				

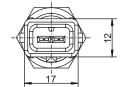
Approvals / approval marks

Approval mark	Test facility	Certificate / certification number	Inspection basis	Valid for
SIL QUALIFIED PL QUALIFIED	-	-	-	Extra code 058 in conjunction with declaration of manufacturer

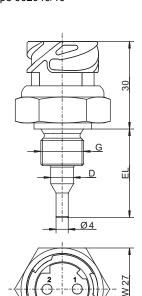


Dimensions

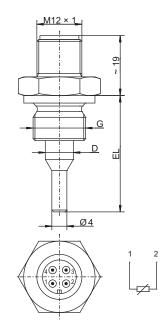




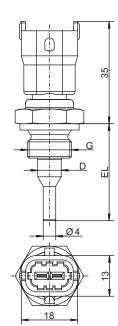
Basic type 902040/10



Basic type 902040/15



Basic type 902040/12



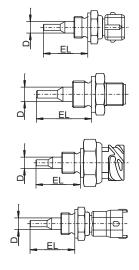
Basic type 902040/17



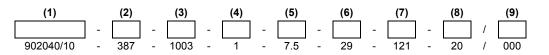
Order details

(1) Basic	tv	DE

					(1)	basic type
				902040/10		Screw-in RTD temperature probe with AMP plug connector (Junior Power Timer)
						0 1 272
				902040/12		Screw-in RTD temperature probe with machine connector M12 x 1
				902040/15		Screw-in RTD temperature probe with bayonet connector according to DIN 72585
				902040/17		Screw-in RTD temperature probe with Bosch compact connector 1.1
					(2)	Operating temperature in °C
х	х	х	х	370		-50 to +150 °C
х		х	х	387		-50 to +270 °C (temporarily 300 °C)
					(3)	Measuring insert
х	х	х	х	1003		1× Pt100 in two-wire circuit
х	х	х	х	1004		1× Pt500 in two-wire circuit
X	х	х	х	1005		1× Pt1000 in two-wire circuit
Х	х	х	х	9999		According to customer requirements
					(4)	Tolerance class according to DIN EN 60751
Х	х	х	х	0		None
Х	х	х	х	1		Class B
Х	х	х	х	2		Class A
					(5)	Protection tube diameter D in mm
Х	х	х	х	7.5		Ø 7.5 mm, reduced to 4 mm
					(6)	Insertion length EL in mm
X	Х	Х	Х	29		29 mm
					(7)	Process connection
Х	Х	Х	Х	121		Screw connection M14 × 1.5
					(8)	Protection tube material
X	х	х	х	20		CrNi (stainless steel)
Χ	х	х	х	46		CuZn (brass)
					(9)	Extra code
Х	Х	Х	Х	000		None
Х	Х	Х	Х	058		SIL and PL-compatible



Order code Order example



V1.00/EN/00311470







Order code	Part no.
902040/10-387-1003-1-7,5-29-121-20/000	00446901
902040/10-387-1003-1-7,5-29-121-46/000	00447301
902040/12-370-1003-1-7,5-29-121-20/000	00624093
902040/15-387-1003-1-7,5-29-121-20/000	00624094
902040/17-387-1003-1-7,5-29-121-20/000	00624096

Accessories

Description	Plug connection	Part no.
Coupling for basic type 902040/10 with a 2.5 m long silicone-insulated connecting cable	AMP, Junior Power Timer	00308880
Set coupling with 6 parts, Junior Power Timer	AMP, Junior Power Timer	00089930
Set coupling with 4 parts, Junior Power Timer	AMP, Junior Power Timer	00201426
Cable box, angled, 4-pin, M12 × 1, 2 m PVC cable	Machine connector M12 × 1	00409334
Coupling for basic type 902040/15	Bayonet connector DIN 72585	00439715
Set coupling 6 parts, Bosch compact 1.1	Bosch compact 1.1	00616005