

MSRT 150 W/WF WINDING TEMPERATURE INDICATOR



WINDING TEMPERATURE INDICATOR 150W/WF

The temperature of a transformer winding is an important indicator of the load and performance and should be monitored continuously to prevent unacceptable overload and possible thermal degradation. However the winding by its very nature will be at raised potential making direct sensing impossible. Comem overcome this problem by indirect sensing using Thermal Image Technology.

Basically the sensor comprises a heat sensitive resistive circuit through which passes a current. The thermometer can be fine tuned via the potentiometer on the indicator dial.

These instruments can be supplied with or without a fixing bracket (flange) and can be fitted with up to four changeover micro-switches for control of cooling or for operating alarm and trip circuits.

COMPONENT SPECIFICATION	

Temperature sensing system: expansion type. The sensing system is filled with a special organic fluid and has a built in compensation for changes in ambient temperature.

Sensing system components: Bulb - bronze or stainless steel. Capillary tube - copper or stainless steel. Bourdon spring - bronze

Capillary tube protection: copper tube. Flex galvanized steel + PVC armouring or flexible AISI 304 stainless steel armourina.

Casing: aluminium alloy, powder coated (RAL 7035). The paint finish is designed to resist even the most aggressive climate and polluted atmosphere. The case is provided with a breather to prevent condensation in the lens. Wiring is facilitated by the provision of a large junction box separate from the sensing system.

Mechanical Protection: IP 65. The instruments are suitable for mounting outdoors in tropical or arctic climates (ambient temperature from -40 to +70 °C). All components are manufactured from corrosion proof material or given protective surface treatments.

Lens: Special glass or polycarbonate. **Locking ring:** chrome-plated brass.

Standard measuring ranges: 0/150 °C, 0/160 °C.

Measuring Tolerance: 1.5% of full scale value.

Repeat Accuracy: 2% of full scale value.

Microswitches: Insulation - 2000V, 50Hz between terminal and earth for 60 secs. Make/break capacity - see table below.

Thermal image current: the heating resistance circuit wound around the sensing bulb is powered by the CT fitted to the transformer. Both this resistance and the potentiometer that regulates it are sized according to the available current from the CT.

Standard values are: 1A, 1.5A, 2A, 5A. This value must be clearly specified at the time of ordering.

NO MATCHING UNIT IS REQUIRED.

	Standard microswitches		High-perform. microswitche		
VOLTAGE	Resistive load	Inductive load	Resistive load	Inductive load	
125V AC	5 A	5 A	10 A	10 A	
250V AC	5 A	5 A	10 A	10 A	
30V DC	5 A	3 A	10 A	10 A	
50V DC	1 A	1 A	3 A	2.5 A	
75V DC	0.75 A	0.25 A	1 A	0.5 A	
125V DC	0.5 A	0.1 A	0.5 A	0.1 A	
250V DC	0.25 A	0.1 A	0.25 A	0.1 A	

OPTIONS

Max. temperature pointer: a red drag hand pointer, with reset knob located on the lens.

Back flange: bracket for wall mounting. Four holes 7 mm dia. on 175 mm PCD.

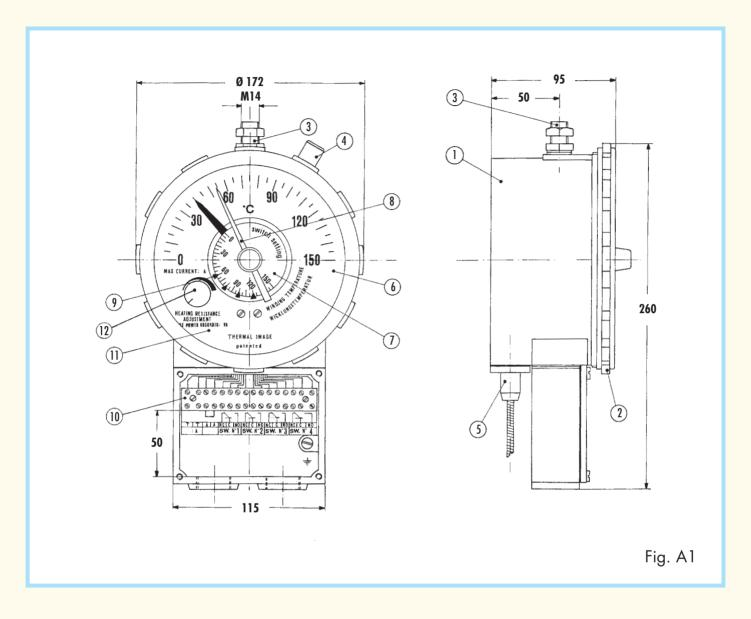
Elastic suspension: this device offers damping for excess vibration.

Earthquake proof version: fitted with the elastic suspension, and some modification to internal components.

PT 100 sensor: for remote monitoring.

Remote display: a 48 x 96 mm digital display from the PT 100 SENSOR.

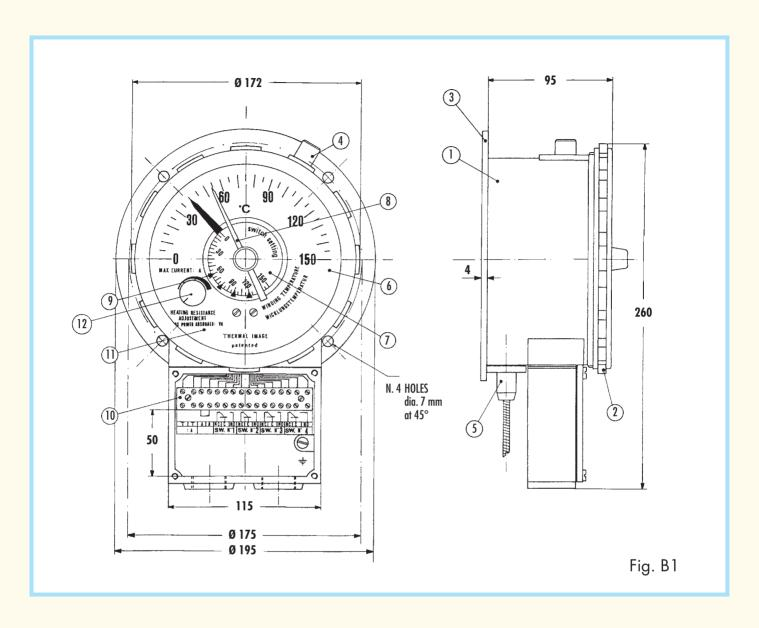
WINDING TEMPERATURE INDICATOR type MSRT 150 / W



- 1 Casing
- 2 Locking glass ring
- 3 Rigid mounting screw (elastic suspension vibration damping system = Fig. H1)
- 4 Breather device
- 5 Capillary output
- 6 Dial
- 7 Microswitches setting dial
- 8 Max temperature pointer
- 9 Microswitch setting pointer
- 10 Terminal box

- 11 Glass or polycarbonate transparent
- 12 Potentiometer for thermal image heating system adjustment

WINDING TEMPERATURE INDICATOR type MSRT 150 / WF



- 1 Casing
- 2 Locking glass ring
- 3 Mounting back flange
- 4 Breather device
- 5 Capillary output
- 6 Dial
- 7 Microswitches setting dial
- 8 Max temperature pointer
- 9 Microswitch setting pointer
- 10 Terminal box

- 11 Glass or polycarbonate transparent
- 12 Potentiometer for thermal image heating system adjustment

WINDING TEMPERATURE INDI	CATOR type	MSRT 150 W	/ / WF ORDER	RING SHEET	
Instrument type:				MSRT 150-WF	MSRT 150-W
Range:				0°/+150° C	0°/+160° C
Number of microswitches :		1	2	3	4
Capillary length:	1 m	2 m	4 m	6 m	other
Bulb: Fig. G1				Fig. 1 (female connection)	Fig. 2 (male connection)
Bulb length: Fig. G1					L =
					(thread included in)
Bulb thread of connection F = Fig. G1			F = 3/4" BSP	F = 1" BSP	other
Maximum temperature resettable pointer:				YES	NOT
Options:				PT 100 SENSOR	ELASTIC SUSPENTION
				420mA TRANSMITTER	DIGITAL READOUT METER
Nominal current from current transformer:		1A	1.5A	2A	5A
Cable entries:			No.2 3/4 BSP	No.2 PG 16	No.3 PG 16

MSRT 150 / F OIL TEMPERATURE INDICATOR



OIL TEMPERATURE INDICATORS FOR POWER TRAN-SFORMERS TYPE MSRT 150, 150F.

These thermometers are designed to measure the temperature of the insulating oil in the transformer. They can be supplied with a side facing or front facing terminal box with or without fixing bracket (flange) and can be fitted with up to four changeover micro-switches for control of cooling or for operating alarm and trip circuits.

COMPONENT SPECIFICATION

Temperature sensing system: expansion type. The sensing system is filled with a special organic fluid and has a built in compensation for changes in ambient temperature.

Sensing system components: Bulb - bronze or stainless steel. Capillary tube - copper or stainless steel. Bourdon spring - bronze.

Capillary tube protection: copper tube. Flex galvanized steel + PVC armouring or flexible AISI 304 stainless steel armouring.

Casing: aluminium alloy, powder coated (RAL 7035). The paint finish is designed to resist even the most aggressive climate and polluted atmosphere. The case is provided with a breather to prevent condensation in the lens. Wiring is facilitated by the provision of a large junction box separate from the sensing system.

Mechanical Protection: IP 65. The instruments are suitable for mounting outdoors in tropical or arctic climates (ambient temperature from -40 to +70 $^{\circ}$ C). All components are manufactured from corrosion proof material or given protective surface treatments.

Lens: Special glass or polycarbonate.

Locking ring: chrome plated brass.

Standard measuring ranges: 0/+120° C

-20/+130° C 0/+150° C -20/+140° C 0/+160° C 0/+200° C

Measuring tolerance: 1.5% of full scale value.

Repeat Accuracy: 2% of full scale value.

Microswitches: Insulation - 2000V, 50Hz between terminal and earth for 60 secs. Make/break capacity - see the table below.

	Standard microswitches		High-performance microsw.		
VOLTAGE	Resistive load	Inductive load	Resistive load	Inductive load	
125V AC	5 A	5 A	10 A	10 A	
250V AC	5 A	5 A	10 A	10 A	
30V DC	5 A	3 A	10 A	10 A	
50V DC	1 A	1 A	3 A	2.5 A	
75V DC	0.75 A	0.25 A	1 A	0.5 A	
125V DC	0.5 A	0.1 A	0.5 A	0.1 A	
250V DC	0.25 A	0.1 A	0.25 A	0.1 A	

OPTIONS

Max. temperature pointer: a red drag hand pointer, with reset knob located on the lens.

Back flange: bracket for wall mounting. Four holes 7 mm dia. on 175 mm PCD.

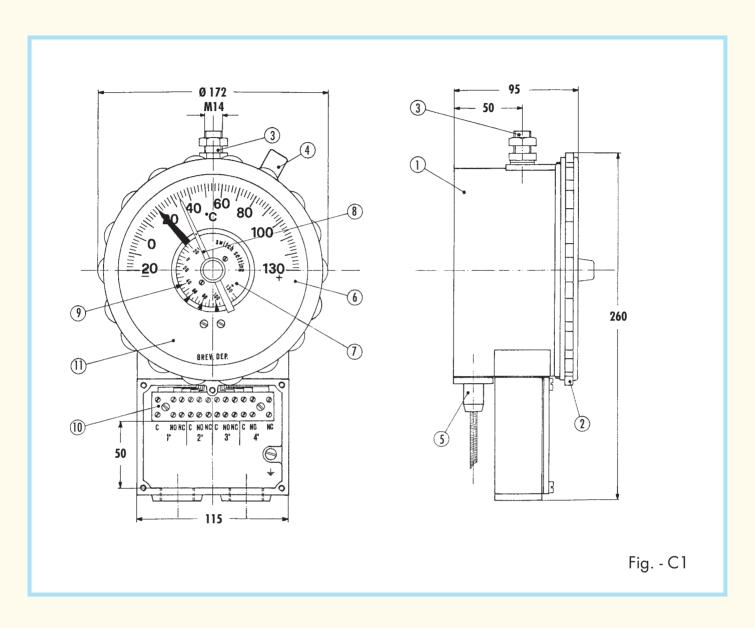
Elastic suspension: this device offers damping for excess vibration.

Earthquake proof version: fitted with the elastic suspension, and some modification to internal components.

PT 100 sensor: for remote monitoring.

Remote display: a 48 x 96 mm digital display from the PT 100 SENSOR.

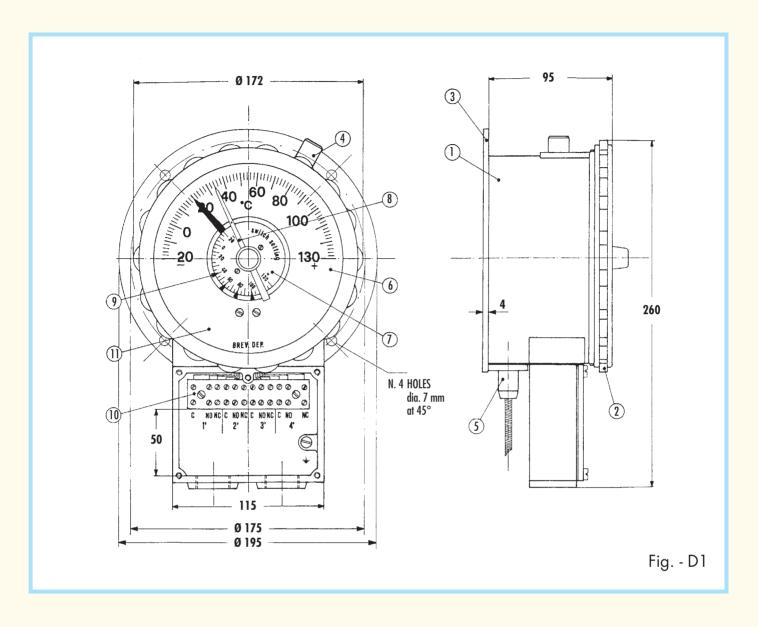
MSRT 150 OIL TEMPERATURE INDICATOR



- 1 Casing
- 2 Locking glass ring
- 3 Rigid mounting screw (elastic suspension vibration damping system : Fig. H1)
- 4 Breather device
- 5 Capillary output
- 6 Dial
- 7 Microswitches setting dial
- 8 Max temperature pointer
- 9 Microswitch setting pointer

- 10 Terminal box
- 11 Glass or polycarbonate transparent

MSRT 150 F OIL TEMPERATURE INDICATOR

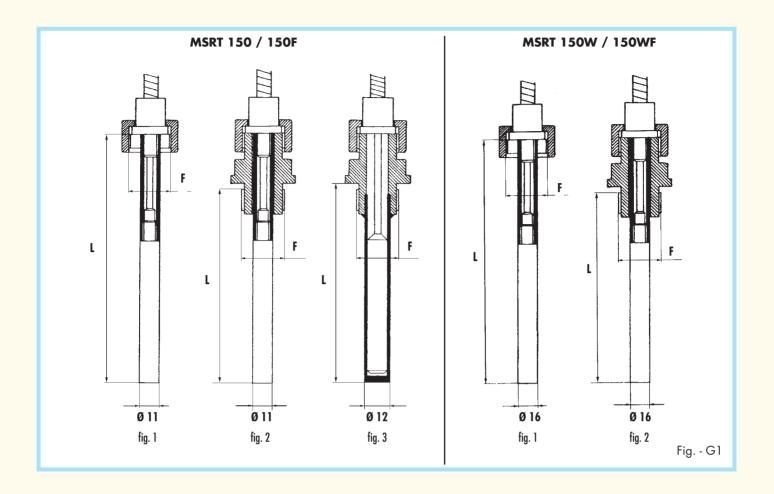


- 1 Casing
- 2 Locking glass ring
- 3 Mounting back flange
- 4 Breather device
- 5 Capillary output
- 6 Dial
- 7 Microswitches setting dial
- 8 Max temperature pointer

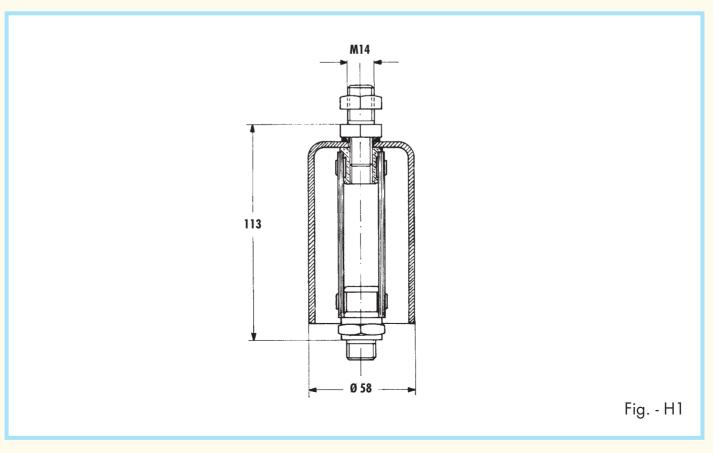
- 9 Microswitch setting pointer
- 10 Terminal box
- 11 Glass or polycarbonate transparent

OIL TEMPERATURE INDICATOR type MSRT 150 / F ORDERING SHEET						
Instrument type:				MSRT 150	MSRT 150-F	
					Ш	
Range:			0°/+150° C	-20°/+130° C	-20°/+140° C	
Number of microswitches:		1	2	3	4	
Capillary length:	1 m	2 m	4 m	6 m	other	
Bulb shape: Fig. G1				Fig. 1 (female connection)	Fig. 2 (male connection)	
Bulb length L = Fig. G1					L = mm. (thread included in)	
Bulb thread of connection F = Fig. G1		F= 1/2" BSP	F= 3/4" BSP	F= 1" BSP	other	
Maximum temperature resettable pointer:				YES	NOT	
Options:				PT 100 SENSOR	ELASTIC SUSPENSION	
				420mA TRANSMITTER	DIGITAL READOUT METER	
Cable entries:			No.2 3/4" BSP	No.2 Pg 16	No.3 Pg 16	

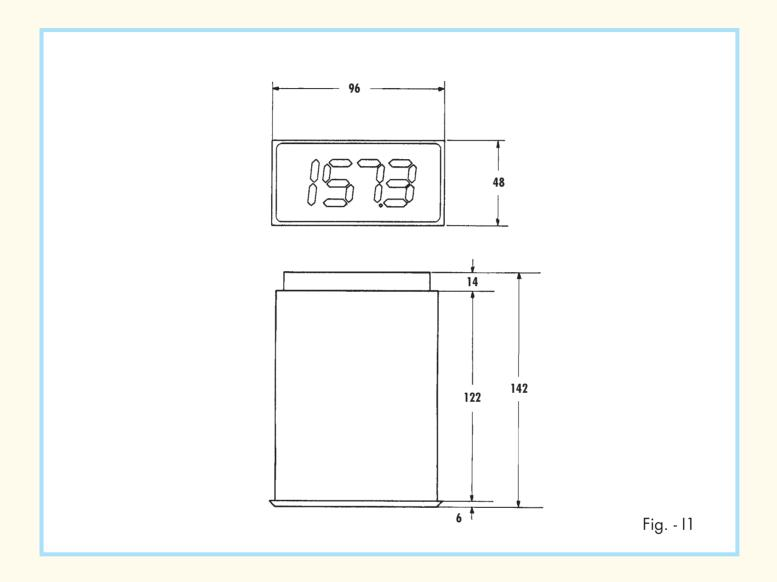
TEMPERATURE INDICATOR BULBS




ELASTIC SOSPENSION



DIGIT READ OUT METER FOR OIL OR WINDING







comem[®] - s.p.A