

E-41 Pressure Regulating Valve

DESCRIPTION

The Cash Acme E-41 Pressure Reducing and Regulating Valve automatically reduces a high inlet pressure to a lower delivery pressure and maintains the lower pressure within acceptable limits. It provides high capacity and close regulation for more demanding and higher quality installations. The E-41 is similar in internal design to the E-3 regulator with the exception that it is not fitted with an inbuilt strainer for systems which do not require the feature, or where separate, individual strainers are preferred.

The Cash Acme E-41 Regulator is available in 1/2" through 2" sizes. The E-41 is designed for use where inlet pressures do not exceed 300 psi and where system temperatures do not exceed 180°F. Standard factory outlet setting is 45 psi, but other settings are available. Lead Free¹ models are available.

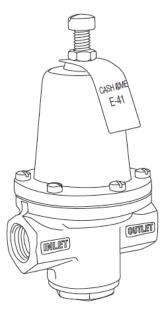
FEATURES AND BENEFITS

- Automatically reduces a high inlet pressure to a lower delivery pressure: Maintains a lower pressure within reasonably close limits.
- Every valve is tested for performance prior to shipping: Specify and install with confidence!
- High capacities for higher quality installations: Handles more volume with just one regulator.
- Rugged bronze body: Superior reliability and improved user safety.
- Listed by ASSE: Inspector friendly, peace of mind!
- Every valve is tested for performance prior to shipping: Specify and install with confidence.
- Assembled and tested in the USA: Prepared in our manufacturing plant in Cullman, Alabama.

SPECIFICATION

A pressure reducing valve shall be installed to deliver water at a controlled pressure. The valve shall be ASSE listed. The valve shall have a bronze body and a maximum inlet pressure of 300 psi. The valve shall be a yoke-type design with a Buna seat disc and a stainless steel body seat. The valve shall be a **Cash Acme E-41 Pressure Regulator.**





2400 7th Avenue S.W · Cullman · Alabama 35055 · USA · www.cashacme.com US Contact: 1-877-700-4242 · sales@cashacme.com · Canadian Contact: 1-888-820-0120 · canadasales@rwc.com

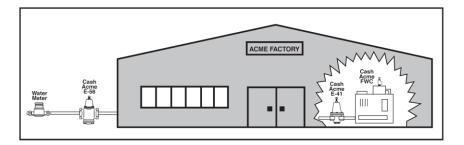




E-41 Pressure Regulating Valve

TYPICAL INSTALLATION

The **E-41** pressure regulator should be installed in the horizontal position with the spring chamber upright. For other installation requirements, consult the factory.



SPECIFICATION DATA

Performance:

Outlet pressure range	20-70 psi ²
Maximum temperature	180°F
Maximum initial pressure	300 psi
Service	Air and water

Materials:

Spring Chamber:	
1/2" and 3/4" Models	.Iron
1" through 2" Models	Aluminum
Adjustment Spring	Steel (Zinc Plated)
Body	Bronze
Diaphragm	EP/Nylon
Body Seat	Stainless steel
Seat Disc	.Buna-N
Piston	.Bronze
Piston Spring ³	Stainless Steel
Bottom Plug	Brass

AVAILABLE CONNECTIONS

Threaded (NPT)

1/2", 3/4", 1", 1-1/4", 1-1/2" and 2"

CERTIFICATIONS

The Cash Acme E-41 Pressure Regulator is certified to ASSE 1003 and NSF/ANSI 372 and is listed by ASSE.

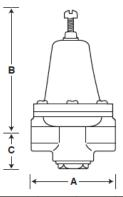
¹ For our lead free models, surfaces that are in contact with consumable water contain less than 0.25% lead by weight.

² Low (10-40 psi) and High (71-150 psi) pressure ranges are also available.

³ Low pressure range only

2400 7th Avenue S.W · Cullman · Alabama 35055 · USA · www.cashacme.com US Contact: 1-877-700-4242 · sales@cashacme.com · Canadian Contact: 1-888-820-0120 · canadasales@rwc.com





Dimensions	Α	В	С
1/2"	3-3/8"	3-3/8" 5-1/4"	
3/4"	4-1/16"	5-15/16"	1-7/8"
1"	4-9/16"	7"	2-5/16"
1-1/4"	5-3/16"	8"	2-3/8"
1-1/2"	5-13/16"	8-1/2"	2-5/8"
2"	6-1/2"	10-1/4"	2-3/4"

Water Capacity (gpm)						
	P ₂ Variation	Differential Pressure P ₁ -P ₂ (psi)				
Pipe Size	(psi)	10	25	50	100 Or More	
1/2"	5	3	4	4-1/2	5-1/2	
	10	6	8	10	11	
	15	8	11	13 -/2	15	
	20	9-1/2	13	15-1/2	17	
	5	4	6-1/2	7-1/2	9	
	10	8-1/2	12-1/2	16	17	
3/4"	15	12-1/2	17-1/2	22	24	
	20	15-1/2	21	26	28	
1"	5	7	10	11	12	
	10	15	20-1/2	25-1/2	27-1/2	
	15	22	29	35-1/2	37-1/2	
	20	28	35	41-1/2	44-1/2	
1-1/4"	5	8-1/2	11	12	14	
	10	20	27	33	36	
	15	30	41	51	55	
	20	40	53	65	70	
1-1/2"	5	10-1/2	14	16	18	
	10	27	38	48	52	
	15	39	55	70	76	
	20	50	72	92	100	
2"	5	16	20	23	25	
	10	37	52	65	70	
	15	55	76	95	102	
	20	70	97	120	130	