Galltec Mess- und Regeltechnik GmbH D-71145 Bondorf · Germany

Tel. +49 (0)7457-9453-0 · Fax +49 (0)7457-3758 E-Mail: sensoren@galltec.de Internet:www.galltec-mela.de





## Description of the sensor

The exchangeable digital sensor PMU-V is equipped with the tried and tested Mela<sup>®</sup> humidity measuring element FE09/1. Protected by a PTFE pocket filter, the measuring element measures the air humidity. The pocket filter consists of porous vapour-permeable material and protects the sensor element from most dirt, dust and pollutants.

The housing and the connector with screw locking are made of stainless steel. The connector has got four gold plated contacts.

The capacitive Mela<sup>®</sup> humidity measuring element, produced using thin-film technology, consists of a base plate, on which the electrodes are housed, and a hygroscopic polymer layer above it. The hygroscopic polymer layer absorbs water molecules from the medium to be measured (air) or releases them, thereby altering the capacity of the condenser.

The electronics sets off the humidity values measured in this way against the calibration values it has stored and emits them via the plug contacts in the form of calibrated, digital ASCII protocol. The sensor head is also equipped with a temperature probe Pt1000 1/3DIN which is used for both acquiring the air temperature and also for temperature compensation in the humidity measurement by the PMU-V. The PMU-V measuring heads are calibrated and thus enable an easy replacement. Replaced measuring heads can be recalibrated in the factory.

Please consult the "*application instructions* for the sensing *elements*" (product info sheet no. A 1) or check with the manufacturer for further information which you need to bear in mind when using humidity sensors with capacitive sensing elements.

<sup>1)</sup> Ex works. Depending on the specific range of application a regular recalibration of the sensor head (PMU-V) has to be effected.

<sup>2)</sup> Higher accuracies on request.

# Digital humidity and temperature sensor PMU-V

## Order No. 630101023594

with asynchronous ASCII transmission protocol, calibrated for relative humidity and temperature in exchangeable, plug-in design.

# **Technical Data**

## Humidity

measuring range	0100%rh
measuring accuracy 1090%rh at	25°C ±1.5%rh <sup>1)2)</sup>
at <10%rh or >90%rh	±2%rh
at <10°C or >40°C	±0.05%rh/K additional
resolution	0,01%rh (read out)
hysteresis	< 1%rh
protection against dust	PTFE pocket filter

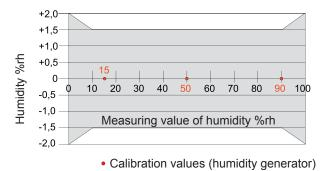
## Temperature

measuring element	Pt1000 1/3DIN
measuring range	40+85°C
measuring accuracy	±0.15 K at 23°C
resolution	
influence of temperature (TK)	<0.005 K/K

#### General

permissible ambient temperature
measuring medium air, pressureless, non-aggressive
Vcc
output ASCII (Galltec-Protocol)
housing stainless steel
power consumption < 5mA
maximum air speed across the measuring head 0,3 m/s
maximum air speed 15 m/s
mounting position optional
electromagnetic compatibility EN 61326-1

#### Accuracy of humidity in %rh at 25°C



This information is based on current knowledge and is intended to provide details of our products and their possible applications. It does not, therefore, act as a guarantee of specific properties of the products described or of their suitability for a particular application. It is our experience that the equipment may be used across a broad spectrum of applications under the most varied conditions and loads. We cannot appraise every individual case. Purchasers and/or users are responsible for checking the equipment for suitability for any particular application. Any existing industrial rights of predection must be observed. The perfect quality of our products is guaranteed under our General Conditions of Sale. Issue : December 2010 PMU-V\_E. Subject to modifications.

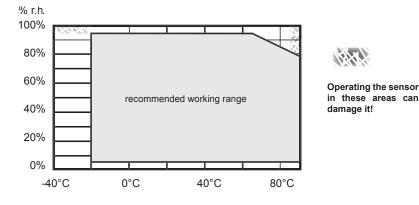
## ESD protection advice

All PM-V sensors are made up of a PMO-V transmitter with a PMU-V sensor head and components which can be damaged by the effects of electrical fields or by charge equalisation when touched. This is why the PMU-V sensor heads, that can be supplied separately and that are suitable for being exchanged on location, are packaged in conductive, reusable ESD protected bags.

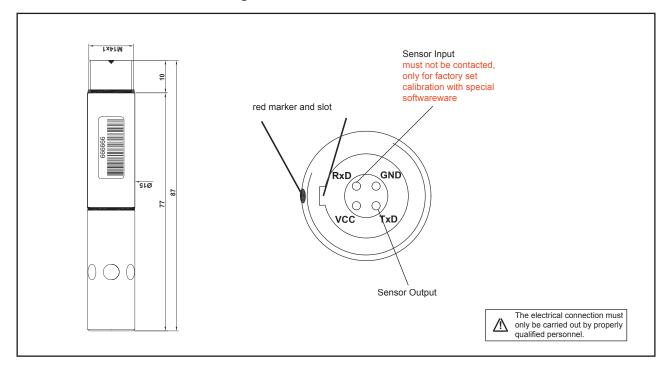
The following protective measures must be taken when exchanging a PMU-V sensor head on the PMO-V transmitter:

- Before unpacking the PMU-V sensor head, ensure electrical potential equalisation between you and your environment.
- Pay particular attention to ensuring that this potential equalisation is maintained while you are exchanging the PMU-V sensor head.
- Only store or transport the PMU-V sensor head in the ESD protective bag supplied, or in comparable packaging

## Humidity working range depending on temperature



# **Dimensions and Connection diagrams**



# Function and implementation of the digital humidity temperature sensor PMU-V

The exchangeable digital measuring head measures the current temperature and the relative humidity in the direct surroundings.

## Output

After contacting and supply via Vcc & GND, the measuring head automatically transmits the measurement protocol via the TxD pin. Every 3-4 seconds the respective current measurement value is re-issued at 9600 Baud. Between the individual measurement protocols (ASCII output), the TxD pin is at 3.3V DC (High Level).

Symbol	Parameter	Min	Max	
Vcc	Supply Voltage 3,2 V		3,4 V	
Vss	Supply Voltage GND 0 V		0 V	
Vol	Output low voltage	Vss	Vss + 0,6V	
Voh	Output high voltage	Vcc - 0,6V	Vcc	
loh	Output source current		0,5mA at Vcc = 3,3V	
lol	Output sink current		0,5mA at Vcc = 3,3V	

The above table shows the electrical signals of the digital sensor head PMU-V. The customer must provide a stable, regulated distribution voltage of +3.3V DC.

# Notes on ASCII protocol

start of protocol			en	end of protocol				separation sign		
@				"CR" and "LF"						
The r	neasureme	ent data is sen	t in the me	easur	ement phas	e as AS	SCII-protocol	l on the	RxD-pin:	
@T	<sign></sign>	<temperature></temperature>	<alarm- code&gt;</alarm- 	F	<humidity></humidity>	<alarm- code&gt;</alarm- 	<serial number&gt;</serial 	<check sum&gt;</check 	<cr></cr>	<lf></lf>
Exan @T;	nple: +	021.37;	A00;	F;	038.92;	A00;	00000121;	38	control character Carriage Return	control character Line Feed
The o	check sum	is calculated a	s follows:							
	check sun	n = 25	5 -	(∑ <sub>de</sub>	<sub>z</sub> % 256)	=	Check sum	dez	= Check	sum <sub>hex</sub>
Exan	nple: check sun	n = 25	5 - (1	991 N	Modulo 256)	) =	255 - 199 =	= 56	= 38	hex

The check sum is not transmitted as a hexadecimal character with 1 byte, but is translated into readable digits with 2 bytes. Through the comparison of the transmitted check sum with a check sum calculated at the read-out point, the user has the opportunity to check whether the transmission of the data is error-free.

## Alarm codes:

7	Temperature channel:		Humidityl channel:		
	400 =	no alarm, the temperature value is within the limits	A00 =	·	
4	401 =	temperature measurement range exceeded	A01 =		
4	402 =	below temperature measurement range	A02 =		
4	403 =	no sensor signal	A03 =		

## Please note:

- > Short leads (max. 1m) between PMU-V and the analysis electronics (provided by customer);
- > PMU-V must be contacted, powered and analysed via hardware and software by customer;
- > The PMU-V is not a "stand alone" device and must be checked together with the analysis electronics in accordance with the EMC guidelines;
- > The PMU-V does not have an internal polarity reversal protection. Please ensure that the plug contact is only connected to the correct voltage level;

## **Connection settings**

# ? Eigenschaften von COM3 Anschlusseinstellungen Bjts pro Sekunde: 9600 \* Datenbits: 8 \* Parität: Keine ~ Stoppbits: 1 \* Elusssteuerung: Hardware \* Wiederherstellen OK Abbrechen Ubernehmen

## **Output via the Hyper Terminal**

In connection with a separate signal level converter (RS232), the PMU can be read via the Hyper Terminal programme in Windows. The picture below shows the character string of the data issued by the PMU.

## **Output via Visual PMU**

For recording data and for online display purposes, the visualisation programme "Visual PMU" by Galltec+Mela is available.

🍓 PMU - HyperTerminal			- D ×
Datei Bearbeiten Ansicht Anruf	Üb <u>e</u> rtragung <u>?</u>		
D 🛩 🚳 🚳 🖻			
@T;+028.6;A00;F;0 @T;+028.6;A00;F;0	27.2;A00;00 27.2:A00:00	)251979;8 )251979:8	3 🔺
@T;+028.6;A00;F;0 @T;+028.7;A00;F;0	27.1;A00;00	)251979;8	4
@T;+028.8;A00;F;0	127.0;A00;00	0251979;8	3
			-
Verbunden 00:03:24	Autom, Erkenn,	9600 8-N-1	
Verbanden 00.03.24	Autom. Erkenn.	10000 04441	