

PEG250N

Electric pumps for progressive systems







TABLE OF CONTENTS

Applications and operation	
Tank	
Electric motor features	
Electric motor 24 V DC	
Hydraulic motor	
PEG-250N electric pump	
Overall dimensions (PEG-250N)	

Electric pump (PEG-250N 24 V DC)	9
Electric pump (PEG-250N MI)	9
Dimensions (PEG-250N 24 V DC)	10
Dimensions (PEG-250N MI)	11
Pumping Elements	11

REV07042021

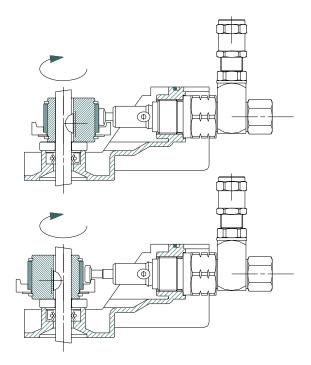
Description

PEG-250N pumps are ideal for automatic lubrication of all types of industrial machines. Used together with the DPL, DPX and DMX progressive dividers, they can lubricate over 300 points with a single pump.

Technical data

Number of outlets	from 1 to 15
Flow rate per cycle with fixed pumping element	0.16 cc / rev
Flow rate per cycle with adjustable pumping element	from 0.01 to 0.16 cc / rev
Suitable lubricants	Grease up to a max consistency of NLGI 2
Maximum operating pressure	350 Bar (5082 PSI)
Tank capacity	25 Kg
Temperature	from -40 °C to +80 °C
Delivery fitting	1 / 4" G
Electric level with float switch (oil)	1.5 A 250 V AC – 200 V DC 50 W resistive load
Electric level with capacitive sensor	10-30 V DC <200 mA max

Operation



PEG pumps were designed for intermittent or continuous operation. Lubrication cycles, according to applications, can be programmed by means of an external PLC.

A gearmotor controls an internal cam that operates up to 15 pumping elements.

Each pumping element is equipped with an adjustable pressure relief valve capable of protecting the pump and elements from overpressure.

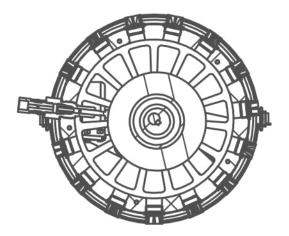
It is possible to convey the flows of a second and third pumping element into a single outlet for a greater flow rate.

Installation

The pumps must be mounted vertically by means of the fixing bracket integrated in the pump body.



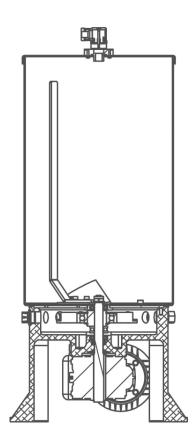
Tank

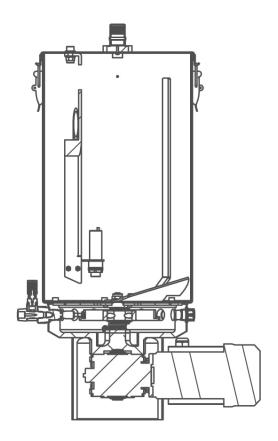


The metal tank has a capacity of 25 Kg. Upon request, it can be provided with the minimum level control.

The pumps can operate at a maximum recommended pressure of 350 bar with a maximum flow rate output of 0.16 cc/revs. The maximum relief valve is regulated at 250 bar.

The internal shaft is coupled to a spatula device in the tank of the pump in order to ensure continuous intake of the pumping elements, also with grease having a consistency of NLGI 2 and an ambient temperature of -40 °C.







PEG250N pump motor



The electric pumps have a standard configuration that has a three-phase motor. Upon request, it is possible to supply single phase motors 115 V AC, 230 V AC 50/60 Hz or motors with special voltages.

REV07042021

For orders with motors of different voltages, add the voltage value to the relative code, for example **90.930.0** becomes **90.930.0.230**.

Three-phase			General features	
Power supply voltage	Frequency	Absorption	Power	0.18 kW
220-240/380-420	50 Hz	1.05-1.22/0.63-0.71 A	Protection rating	IP55
254-280/440-480	60 Hz	1.05-1.22/0.63-0.71 A	Service	Continuous S1
			Insulation	Class F
	MNECTION FOR: W2 U2 O V 50 Hz U1 Q V1	V2 STAR CONNECTION FOR: Q WI Q 380-420 V 50 Hz	Construction shape	B14
254-28	0 V 60 Hz	440-480 V 60 Hz		

The three-phase motor is supplied with a star electric connector

Single-phase		
Power supply voltage	Frequency	Absorption
115 V AC	50/60 Hz	1.49 A
230 V AC	50/60 Hz	2.76 A
	NTOLA/FAN	U2 V2 VENTOLA/FAN V1 W1 V1 W1



Electric motor 24 V DC



PEG250N series electric pumps can mount a 24 V DC or 12 V DC motor.

Features	24 V DC
Power	160 W
Absorption	8.3 A
Service	Continuous S1
Insulation	Class F
Protection rating	IP54
Rpm	1500

Hydraulic motor



PEG-250N series electric pumps can be equipped with a hydraulic motor.

Features	
MAX inlet pressure	250 Bar
MIN inlet pressure	10 Bar
MAX continuous back pressure	6 Bar
MAX peak inlet pressure	300 Bar
Speed	from 700 to 5000 rpm
Flow rate per rev	6.5 cc
Minimum flow rate	4.5 L/min.
Maximum flow rate	32.5 L/min.
Displacement	6.50 cc/rev
Torque (theoretic) at 100 bar	8.79 Nm
Power	0.92 kW



90° aluminium fittings of 3/8". **Order 2 fittings** for each pump. The fittings are complete with M6x20 screws and O-rings.

Code A97.061020



PEG-250N electric pump

PEG-250N

REV07042021





PEG-250N is an electric pump for grease equipped with a 25 kg metal tank.

The standard version is supplied with a single outlet. Additional pumping elements must be ordered separately.

The standard pump is supplied with a three-phase motor.

			with ele	ectric level
Order code	Reduction ratio	Cycles /1' 50Hz	Cycles /1' 60Hz	Flow rate adjustable
90.930.0	1-30	46	55	NO
90.930.1	1-50	28	33	NO
90.930.2	1-80	17	20	NO
90.930.3	1-30	46	55	yes
90.930.4	1-80	17	20	yes

without electric level

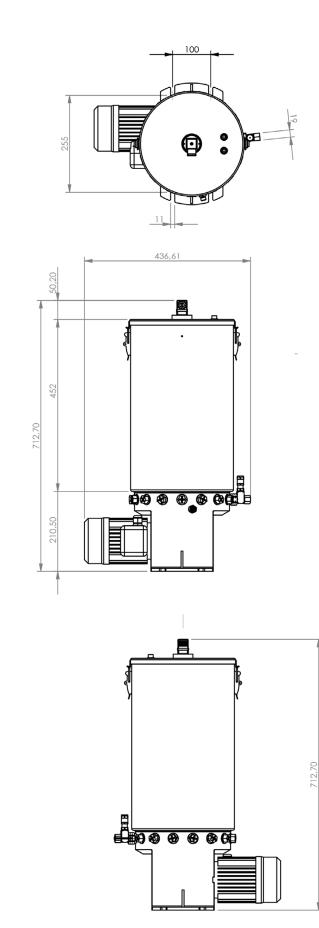
Order code	Reduction ratio	Cycles /1' 50Hz	Cycles /1' 60Hz	Flow rate adjustable
90.930.0.SL	1-30	46	55	NO
90.930.1.SL	1-50	28	33	NO
90.930.2.SL	1-80	17	20	NO
90.930.3.SL	1-30	46	55	yes
90.930.4.SL	1-80	17	20	yes

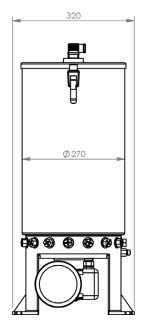
with minimum and maximum electric level


Order code	Reduction ratio	Cycles /1' 50Hz	Cycles /1' 60Hz	Flow rate adjustable
90.930.0.HL	1-30	46	55	no
90.930.1.HL	1-50	28	33	NO
90.930.2.HL	1-80	17	20	no
90.930.3.HL	1-30	46	55	yes
90.930.4.HL	1-80	17	20	yes

*Any variations in the price due to the use of different motors than standard must be requested directly from ILC.

REV07042021







PEG-250N

PEG-250N 24V DC and MI electric pump

PEG-250N 24V DC



PEG-250N 24V is an electric pump for grease equipped with a 25 kg metal tank and 24 V DC electric motor.

The standard version is supplied with a single outlet. Additional pumping elements must be ordered separately.

Order code	Reduction ratio	Electric level
90.930.0.24	1-50	minimum
90.930.0.24.SL	1-50	none
90.930.0.24.HL	1-50	minimum and maximum

hydraulic motor

PEG-250N-MI is an electric pump for grease equipped with a 25 kg metal tank and hydraulic motor.

The standard version is supplied with a single outlet. Additional pumping elements must be ordered separately.

Order code	Reduction ratio	Pumping
90.931.1	1-50	fixed
90.931.2	1-50	adjustable



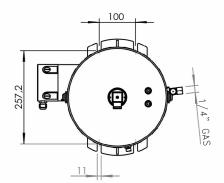


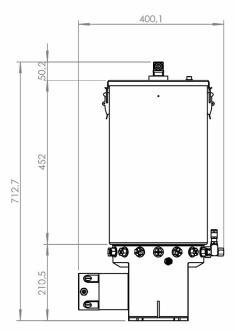
24 V DC motor

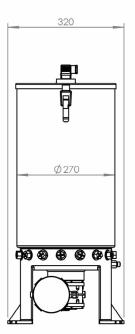
REV07042021


Dimensions (PEG- 250N 24V)

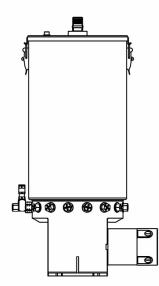
REV07042021



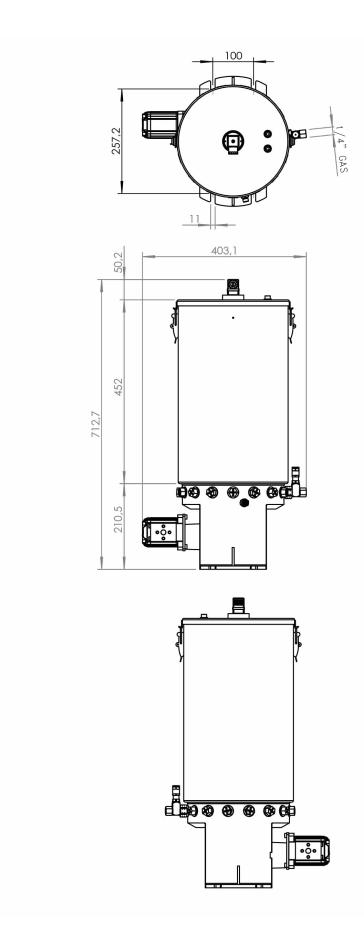


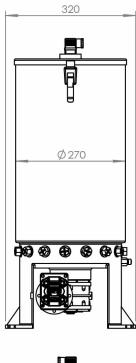







REV07042021







I.L.C. srl - Via Garibaldi, 149 - 20155 Gorla Minore - Italy Phone +39 0331 601697 - Fax +39 0331 602001 - www.ilclube.com - info@ilclube.it



Fixed flow rate pumping element

Grease inlet filters

REV07042021

07.270.0

90.900.0

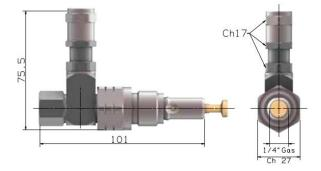


To prevent impurities from entering while the tank is being filled, we recommend applying inlet filters directly on the pump body by unscrewing the needle grease nipple.

Fixed flow rate pumping element

All the electric pumps can be equipped, even subsequently, with a 2nd and 3rd pump capable of feeding other main lines or of conveying the delivered lubricant in the same pipe.

To make final use more practical, the delivery connection has been implemented by means of an adjustable 360° joint with an adjustable safety valve inserted to protect the various elements from overpressure.



I.L.C. srl - Via Garibaldi, 149 - 20155 Gorla Minore - Italy Phone +39 0331 601697 - Fax +39 0331 602001 - www.ilclube.com - **info@ilclube.it**

Accessories

Adjustable flow rate pumping element

90.900.7

REV07042021



The pumping element is equipped with two supplementary 1/4" G outlets used to mount accessories.

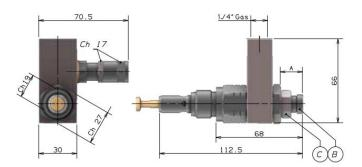
90.900.3 code for pumping element complete with safety valve. **90.900.4** pumping element without safety valve. To add an external safety valve, order code **068.075011**.

To change the nominal flow rate of the pump, the lock nut (C) must be loosened and the adjusting screw (B) turned clockwise and anticlockwise respectively to reduce or increase the amount of lubricant supplied.

Once you have set the desired value, it is extremely important to tighten the lock nut again (C).

А	Flow rate/cycle	Percentage
23.6	0.16 CC	100%
22.5	0.12 CC	75%
21	0.08	50%
19.5	0.04	25%
18.5	0.01	6%
17.5	0.00	0%

Important! 'A' must not exceed 23.6 mm



90.900.7



90.900.4



068.075011

I.L.C. srl - Via Garibaldi, 149 - 20155 Gorla Minore - Italy Phone +39 0331 601697 - Fax +39 0331 602001 - www.ilclube.com - **info@ilclube.it**

