Shunts

Seri	es	PCS	
Precision	Curren	t Sense Resis	tors



A Miba Group Company

1/1

The PCS series uses EBG's state-of-the-art technology to provide a highly reliable resistor with a Non-Inductive design. This makes the PCS resistor ideal for many current-monitoring and control applications.

Features

- 3 W / 60 W / 100 W current sense resistor 2 unique packages
- Four-terminal Kelvin connection
- 100% QC measurement
- Non-Inductive design
- ROHS compliant
- Housing materials in accordance with UL 94 V-0

PCS-100

Resistance value	0.5 m 0 < 1.0 (alternative second statement)		
	$0.5 \text{ m}\Omega \le 1 \Omega$ (other values on special request)		
Resistance tolerance	± 1 % to ± 5 % (0.5 % on special request for limited ohmic values)		
Temperature coefficient	$< 60~ppm/^{\circ}C$ (< 500 ppm/^C 27 m Ω to 49 m Ω) referenced to 25°C, ΔR taken at 15° and +105°C		
Power rating	100 W (at 70°C case temperatur) up to 150 A permanent not to exceed Ohm´s Law power load		
Pulse current	up to 500 A / 0.5 sec. (depending on ohmic value)		
Dielectric strength voltage	1,000 V DC (higher other on special request)		
Heat resistance	Rth < 0.56 k/W		
Protection class	acc. to IEC 950/CSA22.2 950/M – 89 and EN 60950.88:2		
Mounting – torque for contacts	1.1 Nm to 1.3 Nm 8 (static), screw-in depth max. 5 mm		
Mounting – torque for base plate	1.3 Nm to 1.5 Nm (static)		
Operating temperature	-55°C to +150°C		
Storage temperature	-40°C to +85°C		
Weight	~30 g		
PCS-3			
Resistance value	$1~m\Omega \leq 60~m\Omega$ (60 m Ω - 1 Ω on special request)		
Resistance tolerance	$\pm 1~\%$ to $\pm 5~\%$ (0.5 % on special request for limited ohmic values)		
Temperature coefficient	60 ppm/°C (typical) referenced to 25°C, ΔR taken at -15°C and +105°C; for values > 60 m Ω (ask for details)		
Power rating	3 W at 70°C 40 A permanent (higher on special request)		
Pulse current	up to 200 A / 0.5 sec. (depending on ohmic value)		
Load life	1,000 hours at rated power at +70°C, DR 0.2 % max.		
Thermal shock	MIL-STD-202, method 107, Cond. A, DR 0.2 % max.		
Moisture resistance	MIL-STD-202, method 106, DR 0.2 % max		
Terminal material	Kelvin Terminals; tinned copper		
Encapsulation	polyester over resistance element		
Operating temperature	-55°C to +150°C		
Storage temperature	-40°C to +85°C		
Weight	~6 g		
PCS-60 The resistor equals PCS-100 except:			

PC •60 The resistor equals PCS-100 except:

Temperature coefficient

Power rating **Dielectric strength voltage**

> **Operating temperature** Storage temperature

How to make an order Model no._Ohmic Value_Tolerance

> For example: PCS-100 0R08 1% or PCS-60 0R001 2%

The above spec. sheet features our standard products. For further options please contact our local EBG representative or contact us directly.

 $< 60 \ ppm/^{\circ}C$ (< 500 ppm/^{\circ}C: 20 m Ω to 49 m $\Omega)$

60 W (at 70°C case temperature)


up to 4,000 V DC or 2,800 V AC (higher values on special request)

-55°C to +150°C

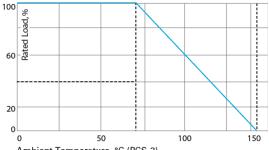
-40°C to +85°C

referenced to 25°C, Δ R taken at -15°C and +105°C

sales@ebg-resistors.com · sales@ebg-us.com

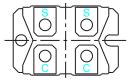


Power Rating (for all models)



Ambient Temperature, °C (PCS-3) Bottom Case Temperature, °C (PCS-60, PCS-100)

PCS-100 / PCS-60



C = current connection (source) S = voltage connection (sense)

For dimensions, please see our HXP 200 series page 44.

PCS- 3 Dimensions in mm [inches]

