

CHEM® SIGHIGLASS UX LIGHT FITTINGS

Series KEL/LKEL/FKEL/FLKEL/ KL, the ideal solution for your lighting problems in hazardous as well as safe areas.

- Fully developed package
- Various mounting options
- Highly competitive prices
- For combination of sight / light unit as well
- as for separate fitting (2 port version) Also supplied complete with VETROLUX® sightglasses



Type KEL 20 deH W, Ex d e IIC T4 Gb, Ex t IIIC T130°C Db IP67, Ex II 2 G + D, 230 V, 20 W, mounted on circular sightglass to DIN 28120, DN 125, PN 10, in 1 port version.





Branch office / exclusive agent:

MAX MÜLLER Europe's largest sightglass light fitting programme!

Perfect, thoroughly engineered solutions from one hand! Always an interesting, technically advanced idea ahead!



Short information and advantages General technical data Mounting possibilites

With the series KEL / LKEL / FKEL / FLKEL / KL, you may choose between 19 standard types to meet your own application needs, offering the following principal advantages:

department:	 Highly competitive prices due to extremely compact value-engineered design and highly efficient manufacturing techniques Short lead times 					
engineer or the plant engineer:	 Versatile design enabling the light fittings to be used as a combination "view and light through one assembly" as well as for use as a separate light fitting in a two port system, already from DN 25 on depending on the type of the sightglass Easy installation due to the availability of 3 different fixing systems (side feet "Sch", fixation bracket "W", flange collar "R"), meeting all applications on: Circular sightglasses to DIN 28120 / 28121 or similar Screwed sightglasses similar to DIN 11851 Sight flow indicators Most compact design providing brilliant illumination due to high wattage capability up to 100 Watts! Hazardous area types with or without connection box. (Ex «de» or Ex «d») Dazzle free illumination due to a wide range of power supplies (refer to page 3) as well as through anti-dazzle shield "B" or opal glass "M" Light units may be installed in any position without restriction Admitted for food processing applications Particularly designed for extremely brilliant lighting of vessels, reactors, tanks or silos Different types may be equiped with an electronic timer "U" or "V" or with a built-in push-button for momentaneous operation ("D") (see "Additional equipment", page 3) ATEX equipment protection level (EPL): Gb (zones 1 and 2) and Db (zones 21 and 22) Safe area models may be equiped with a built-in "ON-OFF"-switch ("E") All models may be equiped with transport handle ("T") thus serving as a hand lamp 					
maintenance	 Connection to different supply voltages possible (see table page 3) Easy replacement of bulbs Halogen bulbs are industry standards available from local suppliers 					
Operating conditions:	Completely independent of vessel internal pressure or vacuum					
Electrical data:	Supply:Alternative or direct current (AC or DC), depending on type of the light fitting. (Versions with integrated transformer AC only)Terminal voltages:Refer to table on page 3 for detailsPower:Refer to table on page 3 for details					
Enclosure protec- tion degree:	IP 67, dust tight and protected against the effects of temporary immersion to EN 60529 / DIN VDE 0470 part 1					
Construction and materials:	Housing of corrosion resistant cast aluminium alloy (Anticorodal). Upon request painted with a two compo- ent acryl based colour ("K"). Cable gland M 20 x 1,5 or NPT ½" ((Ex)-types), Pg 11 (safe area types) con- tained in our delivery. Hazardous area models without junction box are supplied depending on type with standard 5 metre cable length connected internally at our works. (Other cable lengths may be ordered). Connection to terminals up to 2.5 mm ² . Additional earth terminal 4 mm ² external to the housing for hazar- dous area types. When timer "U"or "V" is included, an operating time of 3 minutes is preprogrammed at our factory. Other operating times may be specified on ordering. With built-in transformers, the hazardous area models contain an integrated fuse. Built-in reflector or reflector-bulb-unit, according to your needs to produce a wide ("flood" version) or concentrated ("spot" version) beam of light. Standard version: "Spot".					
Mounting:	On circular sightglasses to DIN 28120 or similar:DN 25 - DN 150:With side feet "Sch"DN 80 - DN 200:With fixation bracket "W"On circular sightglasses to DIN 28121 or similar:DN 40 - DN 200:With side feet "Sch"DN 80 - DN 200:With fixation bracket "W"On screwed sightglasses similar to DIN 11851:DN 50 - DN 100:With intermediate flange collar "R" in AISI 304 (DN size should be specified on ordering)From DN 125 on:With fixation bracket "W" onto the grooved collar nutOn sight flow indicators:With fixation bracket "W" or specific customer adaptation (i. e. the light housing has 4 drilled holes M5 size for this purpose)					

Standard types Electrical data Additional equpipment



Type designation for	safe area light fitting	KL 5 H		KL 10 H		KL 20 H				KL 50 H KL 100 H
	hazardous	FKEL 5 dH	KEL 5 deH	FKEL 10 dH	KEL 10 deH	FKEL 20 dH	KEL 20 deH	FKEL 50 dH	KEL 50 deH	
	area light fitting	FLKEL 5 dH	LKEL 5 deH	FLKEL 10 dH	LKEL 10 deH	FLKEL 20 dH	LKEL20 deH			
Nominal										50
rating	(W)	5	5	10	10	20	20	50	50	100
Terminal voltage	(V)	24, 36	24, 36	24, 36	24, 36	24, 36	24, 36			
with built-in		42, 115	42, 115	42, 115	42, 115	42, 115	42, 115			
transformer		230, 240	230, 240	230, 240	230, 240	230, 240	230, 240			
Secondary voltage of built-in transformer	(V)	12	12	12	12	12	12			
Terminal voltage without transformer (AC / DC)	(V)	12	12	12	12	12, 24	12, 24	12, 24	12, 24	12, 24
Bulb		Halogen	Halogen	Halogen	Halogen	Halogen	Halogen	Halogen	Halogen	Halogen
Socket		G4	G4	G4	G4	G4	G4	GY 6.35	GY 6.35	GY 6.35
Lateral junction box			•		•		•		•	
Weight with lateral	with transfo		2,15 ¹⁾ 2,45 ³⁾		2,15 ¹⁾ 2,45 ³⁾		2,15 ¹⁾ 2,45 ³⁾			
junction box (kg)*	without transfo		1,65 ¹⁾ 1,95 ³⁾		1,65 ¹⁾ 1,95 ³⁾		1,65 ¹⁾ 1,95 ³⁾		1,65	
Weight without lateral	with transfo	2,25 ¹⁾ 2,56 ²⁾		2,25 ¹⁾ 2,56 ²⁾		2,25 ¹⁾ 2,56 ²⁾				
junction box (kg)*	without transfo	1,75 ¹⁾ 2,06 ²⁾		1,75 ¹⁾ 2,06 ²⁾		1,75 ¹⁾ 2,06 ²⁾		1,25		1,25

The lower indications are only valid for the hazardous area models.

* Only light fitting. Fixations "W" 0.03 kg, "Sch" 0.16 kg.

Ignition protection	60079-0/60079-1/	Ex d IIC Gb		Ex d IIC Gb:		1	Ex d IIC Gb:			Ex d IIC Gb:		
		,		,						,		
type to EN	60079-31	Ext IIIC Db IP67		ExtIIIC Db IP67	_		ExtIIIC Db IP67			Ext IIIC Db IP67		
	60079-0/60079-1/		Ex d e IIC Gb;		Ex d	e IIC Gb;		Ex d	e IIC Gb;		Ex d e IIC Gb;	
	60079-7 /		Ex t IIIC Db		Ex	t IIIC Db		Ex	t IIIC Db		Ex t IIIC Db	
	60079-31		IP 67		1	IP 67			IP 67		IP 67	
Explosion groups		IIC / IIIC	IIC / IIIC	IIC / IIIC		IC / IIIC	IIC / IIIC	0	C / IIIC	IIC / IIIC	IIC / IIIC	
Temperature	$T_a = -20^{\circ}C/$			T4/T130°C	T4/	T130°C						
class G / D	+ 40°C ⁴⁾	T6 / T80°C	T6 / T80°C	T6 / T80°C	T6 /	T80 °C	T4/T130°C	14/	Г130°С	T3/T195°C	T3/T195°C	
ATEX		Ex II 2 G+D	Ex II 2 G+D	Ex II 2 G+D	Ex I	I 2 G+D	Ex II 2 G+D	Ex II	2 G+D	Ex II 2 G+D	Ex II 2 G+D	

¹⁾ Indicated weights are for hazardous area types (series KEL / FKEL). Safe area models (series KL) 0.5 kg less. ²⁾ Series FLKEL ³⁾ Series LKEL ⁴⁾ T_a up to + 60°C on request for series FLKEL and LKEL.

Additional equipment:

Additional equipri	nent:	
	Opal glassM In some cases, such as in pipeline flow indicator applications, a strong blinding effect occurs. For such situations we offer an opalised glass fitted into the unit, which increases the dispersion of the light and eliminates glare.	Transport handleT This ergonomic and insulated handle makes transport around the plant easy, and also facilitates the use of the light fitting for inspection inside a vessel on a trailing lead.
-0 + 0-	Device for momentary operationD In order to cut down on wasted energy and improve the bulb life, the safe area light fittings and the series LKEL / FLKEL may be equiped with a built-in device providing momentary illumination. This device cannot be combinded with timers "V" or "U". (Please refer to our leaflet "switches, push-buttons and timers").	Paint finish K The special two component acrylic paint finish protects against corrosion in excessively agressive environments, and may satisfy customers special aesthetic requirements. RAL 9001 is standard, other colours on demand.
X	TimersV/UThe timers for operation on the unit or at a distanceV or at distance onlyU save energy and increase the lifetime of the bulb by limiting operation to approximately 3 minutes. They are particularly recommended for short or sporadic observation of the vessel contents. The timers cannot be combined with the deviceD.Timer U: For types (F)KEL 5 / 10 dH / deH with 12 V and (F)KEL 20 dH / deH with 12 or 24 V supply voltage as well as for series LKEL / FLKELTimer V: For series LKEL / FLKEL	 ON-OFF-switch E This switch is available for the types KL 20 H in all supply voltages, for the type KL 50 H with 12 or 24 V supply and for the type KL 100 H with 24 V supply. (Please refer to our leaflet "switches, push-buttons and timers").



Dimensions Application examples



Safe area type KL 100 H Sch B, 24 V, 100 W, with anti-dazzle shield "B", on circular sightglass to DIN 28120, DN 150, PN 10, in version "view **and** light through **one** sightglass".



Hazardous area type FKEL 20 dH R, Ex d IIC T4 Gb, Ex t IIIC T130°C Db IP67, Ex II 2 G + D, 230 V, 20 W, on screwed sightglass similar to DIN 11851, DN 65, PN 6. Fixation with intermediate flange collar "R".

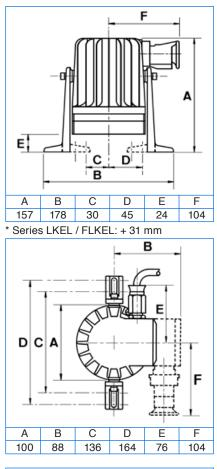


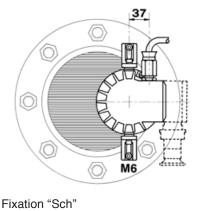
Hazardous area type FKEL 5 dH WM, Ex d IIC T6 Gb, Ex t IIIC T80°C Db IP67, Ex II 2 G + D, 230 V, 5 W, with opal glass "M", on pipeline flow indicator DN 50.

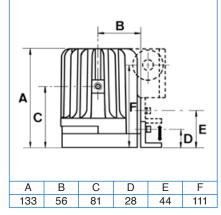
All dimensions in mm.

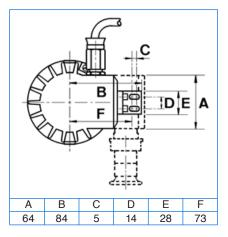
Subject to changes without preliminary notice

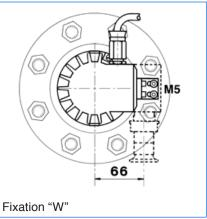












Do you wish for more information about our wide range of light fittings for use in hazardous and safe areas, about our range of circular sightglasses to DIN 28120/28121, screwed sightglasses similar to DIN 11851, rectangular or D-ended sightglasses, pipeline flow indicators, centrally or sideways operated wipers, hinged sightglasses, spraying devices, camera systems for hazardous areas or our complete sight and lightglass units VETROLUX®? Are you interested in other types, special versions or different protection degrees? If yes, please contact us, our branch office or our local agents – it is our business! You will find the necessary indications about our sales network on the Internet.

