

Series 100P Pressure Switch/Internal Adjustment

Versatile Nega-Rate[®] Belleville spring pressure switch for use in division 2 hazardous areas. Applications include pneumatic and low impulse hydraulics up to 3000 psig system pressures. Various wetted material selections make this switch ideal for any type of process application.

Operating Pressure Data					
Adjustable Range Number	Adjustable Set Point Range		Deadband	Maximum	Proof
	Increasing	Decreasing	(approximate)	System Pressure	Pressure
1	5 to 75	2.3 to 72.3	2.7	600	1000
2	15 to 150	9 to 144	6	3000	5000
4	50 to 300	36 to 286	14	3000	5000
5	125 to 600	100 to 575	25	3000	5000
7	500 to 1500	440 to 1440	60	3000	5000
8	800 to 2800	675 to 2675	125	3000	5000

All values given in psig.

Standard Specifications

Electrical Connection

3/4 NPT female conduit connection with terminal block and ground

Pressure Connection

Wetted Material 1 - 1/4 NPT Female Wetted Material 4, 5, 7 and 9 1/2 NPT Female

*Temperature Range (Ambient)

-40°F to +165°F 11 amp T4 (-40°C to +74°C) -40°F to +180°F 5 amp T5 (-40°C to +82°C) -40°F to +172°F (-40°C to +78°C) 5 amp T6

M Option:

1 amp T6 -40°F to +180°F (-40°C to +82°C) -40°F to +300°F Media:

 $(-40^{\circ}\text{C to} + 149^{\circ}\text{C})$

Media temperature limits change with O-Ring selection.

Adjustment

Concealed wrench flat adjustment with range scale

Shipping Weight

Approximately 3 pounds



Ordering Sequence — Select desired option for each category

OPTIONS

Wetted Material

Aluminum port, Teflon coated polyimide diaphragm, Buna-N O-Ring

316 stainless steel port, Teflon coated polyimide diaphragm, Buna-N O-Ring

316 stainless steel port and diaphragm, heliarc welded

Hastelloy C port and diaphragm, heliarc welded (Except Range 1)

Monel port and inconel diaphragm, heliarc welded (Except Range 1)

Adjustable Range

2.3 psig dec. to 9 psig dec. to 75 psig inc. (0.2 bar dec. to 5.2 bar inc.) 150 psig inc. (0.6 bar dec. to 10.3 bar inc.) 36 psig dec. to 300 psig inc. (2.5 bar dec. to 20.7 bar inc.) 100 psig dec. to 600 psig inc. (6.9 bar dec. to 41.4 bar inc.) 1500 psig inc. (30.3 bar dec. to 103.4 bar inc.) 440 psig dec. to 675 psig dec. to 2800 psig inc. (46.5 bar dec. to 193.1 bar inc.)

Electrical Form

11 amp, 1/4 hp at 125 or 250 VAC; 5 amp resistive, 3 amp inductive at 28 VDC .5 amp resistive at 125 VDC

11 amp, 1/4 hp at 125 or 250 VAC; 5 amp resistive, 3 amp inductive at 28 VDC .5 amp resistive at 125 VDC

Enclosure

Explosion proof, hermetically-sealed electrical assembly for Division 2 Hazardous Locations, **Underwriters Laboratories, Inc.** listed (File E56677), **CSA International** certified (File LR34146), IP66

Miscellaneous

Epoxy paint exterior — extra protection for severe environments

A B C D Viton O-Ring

EPR O-Ring

SIL approval and marking, per IEC61508 (includes FMEA report)

7/16" - 20 SAE Female Port (wetted material 1 only)

Fire fuse — for fire-tested equipment (wetted material 4 & 5 only)

M Gold electrical contacts for extremely low current applications

(1 Amp at 125 VAC; 1 Amp Res, 0.5 Amp Ind. at 28 VDC) Oxygen clean (wetted material 5, 7 & 9 only) Stainless steel diaphragm (wetted material 4 only)


M20 x 1.5 Electrical Conduit Adapter

Stainless steel screws — exterior (Standard with Wetted Materials 4, 5, 7 and 9)

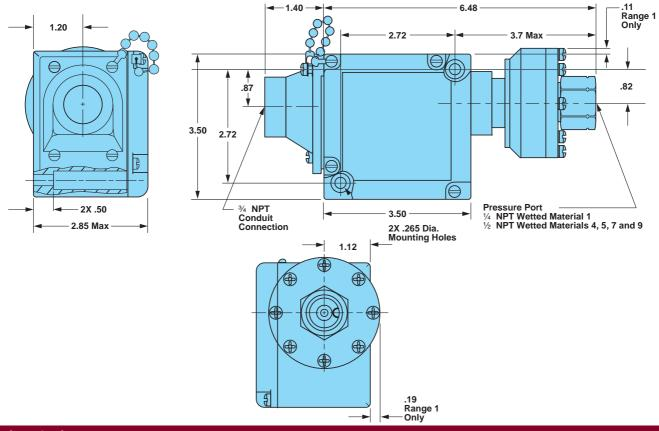
2" NPT Female port for viscous medias. Port Material is carbon steel (Wetted Material "3") (Not available in range code "1") — Order as 100P3xxxxY

Ordering Procedure


- When factory presetting is desired, stipulate set point, increasing or decreasing
- Insert available option number or letter designation as required



Envelope Dimensions



Electrical Form



Basic Principles of Design

