Inflatable Seated Butterfly Valves

Walter

Star 1

HEAVY DUTY SERIES 585 586

posi-flate[®] butterfly valves

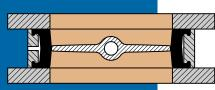


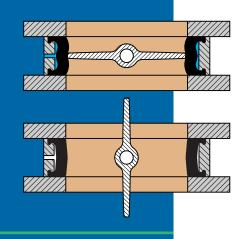


Performance Features

- Heavy duty
- Inflatable seat compensates for disc and seat wear
- Longer valve life
- Minimal seat wear
- No disc impingement
- Ultra-low torque requirements
- Lower actuator costs
- More seal contact area
- Proven excellent for abrasive and dry solids
- Disc designed to prevent material buildup
- Double shaft seals
- Multiple bearings
- Fail-safe monitoring







Less friction, low torque, less wear, longer life.

Posi-flate's unique butterfly valve design uses air pressure to expand the seat against the disc, providing even pressure distribution for a bubble-tight seal, every time. Because the seat makes only casual contact with the disc during valve opening and closing, there is minimal disc impingement. This is in contrast to conventional butterfly valves where disc impingement leads to shaving of the seat, decreasing the overall performance and valve life.

Substantially less torque is required to open and close the Posi-flate butterfly valve, thus a smaller actuator can be used resulting in lower overall valve cost.

In actual comparison tests and documented field applications, the Posi-flate butterfly valve outperformed all other valves. In fact, a Posi-flate valve life of one to three million cycles, even in extremely abrasive applications, is not uncommon. For dry solids, gases and slurry applications, the Posi-flate inflatable seated butterfly valve is unsurpassed.

The Posi-flate Series 585/586 inflatable seated butterfly valve is designed for the most severe conditions. The seat is designed for heavy duty applications and higher operating pressures. Standard valve sizes range from 2" (50 mm) to 24" (600 mm) and fit both ANSI and metric flanges. A full line of actuators, limit switches and controls are available to suit individual applications.

How it works

Closed, unsealed

As the valve rotates into the closed position, the disc makes only casual contact with the seat, reducing friction, wear and torque requirements.

Closed, sealed

After the valve is closed, the seat inflates against the disc providing more sealing surface and an even pressure distribution against the disc.

Open, unsealed

Before the valve opens, the seat is first deflated. The disc is then free to rotate to the open position.

Design features for reliable performance

A. ACTUATOR MOUNTING FLANGE: Flange is designed for direct actuator mounting. Α

B

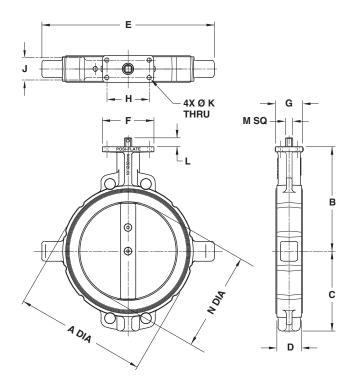
n

- **B.** RETAINING RING: Retaining ring simplifies bearing and seal removal and ensures positive bearing retention.
- **C.** BEARINGS: Multiple bearings substantially reduce operating friction and torque requirements, eliminating any metal-to-metal contact, thus preventing shaft galling and freezing.
- **D.** SHAFT SEALS: O-ring shaft seals insure positive sealing under the most adverse conditions.
- E. SHAFT: Corrosion resistant, high strength steel shaft is easily replaceable.
- F. SEAT O-RING SEAL: O-ring provides long lasting positive seal of seat inflation pressure.
- **G.** MATERIAL SEAL: Land seal prevents material contamination of seat o-ring seal.
- H. DISC/SHAFT: Integral disc and shaft with smooth, contoured surface provides minimum resistance to flow and reduces material buildup.
- I. AIR INLET PORT: Oversized inlet port allows quick valve pressurization/depressurization.
- DISC: Smooth contoured surface assures extended seat life and disc is easily replaceable.
- K. DISC SCREWS: Self-locking screws of high tensile steel provide strong link between disc and shaft, yet allow easy disassembly.
- L. HOUSING: Rugged one-piece body fits standard 125/150 class ANSI flat-faced flanges and PN 10 metric flanges.
- M. HOUSING GASKET: Die cut elastomeric gasket assures leakproof housing.
- N. HOUSING BOLTS: High strength steel bolts maintain structural integrity of housing under the most adverse conditions.
- **O.** SPLIT HOUSING: Rugged two-piece body fits standard 125/150 class ANSI flat-faced flanges and PN 10 metric flanges. Minimizes assembly time and allows for integral shaft and disc.
- P. RESILIENT SEAT: Easily replaceable, the inflatable molded seat has a smooth contour locking design to minimize stress and hold the seat in place, eliminating any need for flange gaskets.



Valve Size		Posi-flate Butterfly Valve Series 585 and 586 Dimensions* (Inches)													Approx.	Normal Torque	
		A	в	с	D	Е	F	G	н	J	к		м	N	Weight	(Inch Pounds)	
Inch	mm	А	6		U	6	Г	G		J	r.	Ŀ	141	IN	(Pounds)	Min.	Max.
2"	50mm	4.52	4.50	2.91	1.62	6.50	4.00	2.12	3.25	1.17	.31	.78	.43	1.99	8	40	450
3"	80mm	5.65	5.56	3.57	1.75	8.19	4.00	2.12	3.25	1.17	.31	.81	.43	2.89	10	80	450
4"	100mm	6.88	7.58	4.42	2.00	8.88	4.00	2.12	3.25	1.17	.31	.70	.43	3.88	16	130	450
5"	125mm	7.75	7.95	6.05	2.12	9.62	4.00	2.12	3.25	1.17	.31	.86	.55	4.92	19	260	450
6"	150mm	8.75	7.95	6.05	2.12	10.69	4.00	2.12	3.25	1.17	.31	.86	.55	5.88	22	300	450
8"	200mm	11.12	9.87	7.24	2.50	14.00	5.25	2.75	4.31	1.75	.38	.88	.75	7.86	37	540	1300
10"	250mm	13.31	10.56	8.06	2.50	17.50	5.25	2.75	4.31	1.75	.38	.93	.75	9.81	45	860	1300
12"	300mm	15.50	14.28	9.52	3.00	20.25	4.00	4.00	2.84	2.84	.44	1.25	.87	11.83	80	1240	2480
14"	350mm	17.72	16.00	10.50	3.00	22.00	4.00	4.00	2.84	2.84	.44	1.02	.87	13.08	150	2100	6200
16"	400mm	19.75	16.93	12.40	4.25	24.75	7.63	4.62	3.48	3.48	.53	1.29	1.06	15.02	180	3500	9600
18"	450mm	21.46	15.84	13.30	4.25	26.84	7.37	4.75	3.48	3.48	.53	1.29	1.06	17.13	235	4800	12150
20"	500mm	23.75	17.38	14.38	5.00	30.00	7.37	5.50	3.90	3.90	.69	1.57	1.42	18.68	275	7800	15600
24"	600mm	28.00	19.12	16.49	5.94	34.50	8.00	5.75	3.90	3.90	.69	1.48	1.42	22.65	420	9400	18800

* Series 585 available in 4" (100 mm) to 24" (600 mm). Series 586 available in 2" (50 mm) to 24" (600 mm).



Available Materials of Construction:

Housing: Cast iron, stainless steel, aluminum, nickel-plated cast iron, epoxy coated cast iron, nylon coated cast iron.

Resilient Seat: EPDM, Buna-N, polyurethane, fluoroelastomer, FDA silicone, FDA white Buna-N, FDA white EPDM, FDA white fluoroelastomer.

585 Disc: Cast iron, 316 stainless steel.

586 Disc/Shaft: 316 stainless steel (satin or polished), molded nylon over stainless steel shaft, superalloy, cast iron. PTFE and other custom coatings available.

All specifications subject to change without notice. Customized materials available.

Posi-flate® is a registered trademark of Posi-flate, St. Paul, Minnesota.

Made in the U.S.A. Foreign patents pending. Bearings: Polymer, bronze.

585 Disc Screws: Carbon steel, stainless steel.

585 Shaft: Zinc-plated carbon steel, 316 stainless steel.

Shaft Seal: Buna-N, silicone, fluoroelastomer, EPDM.

Housing Gasket: Buna-N (Series 586), silicone, EPDM.

Retaining Ring: Carbon steel, stainless steel.

Housing Bolts: Carbon steel, stainless steel.

Temperature limits: -40° to 350° F (-40° to 175° C), varies with application and materials of construction.

Air supply: 135 psig (9.3 bar) maximum to seat, varies with materials of construction and application.

Working pressure: Full vacuum to 150 psig (10.3 bar) depending on materials of construction and application.

Operating torque: Varies with application.

series 585

Single piece housing with two piece disc and shaft. Sizes 4" (100mm)* to 24" (600mm).

series 586

Split housing with one piece disc and shaft. Sizes 2" (50mm) to 24" (600mm).

* Series 585 4" valve features a split housing for ease of assembly.

posi-flate[®] butterfly valves

© Copyright 2013, Posi-flate[®] Printed in U.S.A. • Bulletin 20810-2 (dm)