

GIOVENZANA INTERNATIONAL B.V.



HANDLING SYSTEM

page 36 to 42



Position Limit switches

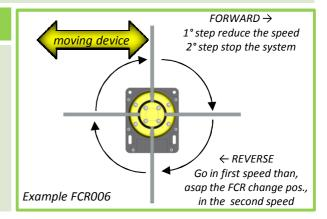
The position (rotary-angular) limit switch is used to control several handling system:

- sophisticated crane system: the unit controls power operating system (ex. PLC) and allows the crane to slow-down and/or to stop running.
- hoist: the unit is used to stop the hoist running whenever it reaches a "limit" position
- Different combinations available for all standard system.
- Customization available on request.

How it works?


As an example, an *FCR006* is typically used on a sophisticated crane system. Its function is to control the crane as it approaches operational limits in the following sequence: With the crane moving forward the end position, the *FCR006* controls the crane's speed reducing the speed (first step) than stopping the crane (second step) .

In this position the forward command is no longer enabled. Only the reversing command is enabled for operation, in the first speed than in the second speed.

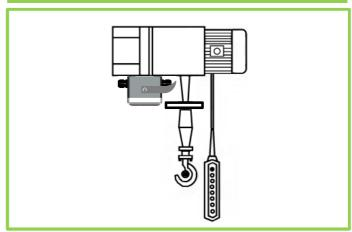




Picture shows a FCR working on a crane system




Picture shows a FCP working on a hoist





Line	FCR	FFH	FCP
Page	38	40	41



Characteristics				
Standards		IEC/EN 60947/3	IEC/EN 60947/3	IEC/EN 60947/3, EN81-1
Case		self extinguishing housing V0 UL94	self extinguishing cover V0 UL94	self extinguishing housing V0 UL94
Protection class IEC/EN 60529		IP65	IP65	IP65
Cam switch	enclosed thermal current [Ithe]	16A	20A	40A
	rated insulation voltage [Ui]	690V	690V	690V
	product ID	P016 Giovenzana line	PX20 Giovenzana line	CX40 Giovenzana line
	contacts	double gap positive opening	double gap positive opening	double gap positive opening
	markings			
Cable entry		N° 1 dia. 22.5mm	1xM20 + 1xM16	M20 (max 8)
Versions		 single or double speed motor configuration 3,4 or 4 with mechanical stop positions 	single speed motor configuration (other configuration on request)	two pole on-off switch (other configuration on request)
Notes		fully adjustable aluminium rods 6x300mm with "0" indicator reinforced mechanical stop	 fully adjustable metallic rods description reinforced mechanical stop rubber covering wheel 	- reinforced mechanical stop



Picture

contact opencontact close



	FCR001	single speed	0 + 90° → + 90° 3 positions with mechanical interlock (•)	3-4 1-2 -90°. 0 0 0 0 0+
	FCR002	single speed	3 positions with mechanical interlock (•)	7-8 5-6 3-4 1-2 1-2 0 0 0 0 0 0 0 0 0 0 0 0 0 0 0 0 0 0 0
4	FCR003	single speed	0 270°——90° 180° 4 positions NO mechanical interlock	Cont. 180° 0 90° 270°
	FCR004	single speed	270°——90° 180° 4 positions NO mechanical interlock	- empty 5-6 - empty 1-2 0 0001.
)	FCR005	single speed	270°——90° 180° 4 positions NO mechanical interlock	- empty 5-6 - empty 1-2 - 20, 00, 00, 00, 00, 00, 00, 00, 00, 00,
	FCR006	two speeds	90° -	7-8 5-6 3-4 1-2

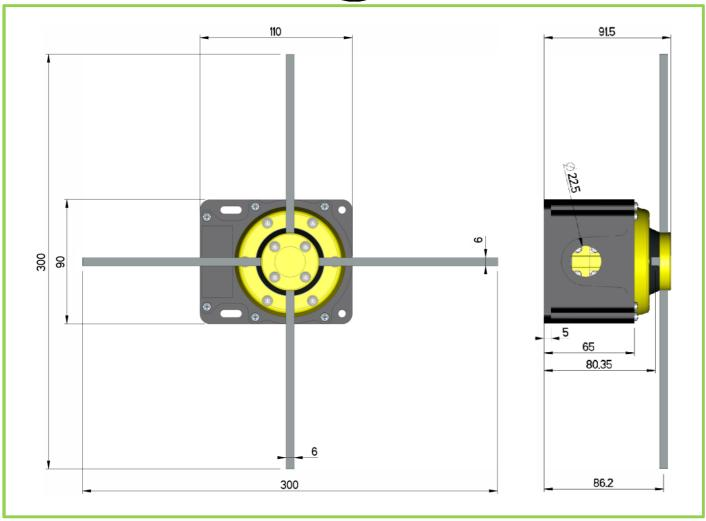
4 positions with mechanical

interlock (●)

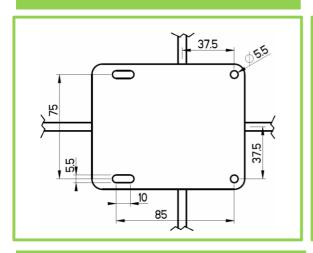
Characteristics				
Standards		IEC/EN 60947/3		
Case		self extinguishing housing V0 UL94		
Protection class IEC/EN 60529		IP65 (double insulation 🔲)		
Cam switch	enclosed thermal current [Ithe]	16A		
	rated insulation voltage [Ui]	690V		
	product ID	P016 Giovenzana line		
	contacts	double gap positive opening		
	markings			
Cable entry		N° 1 dia. 22.5mm		
Versions		 single or double speed motor configuration 3,4 or 4 with mechanical stop positions 		
Notes		fully adjustable aluminium rods 6x300mm with "0" indicator - reinforced mechanical stop		



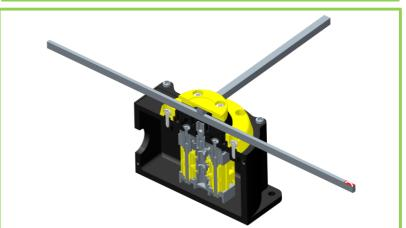
Dimensions



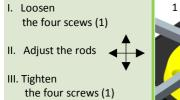





Section view




Rods adjusting guide



"ZERO" indicator



Reinforced mechanical stop insert





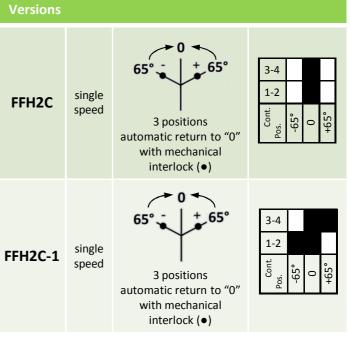
Picture

contact opencontact close



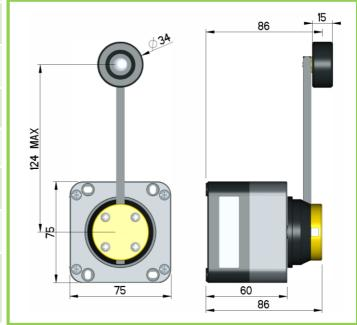
X-ray view

Characteristics			
Standards		IEC/EN 60947/3	
Case		self extinguishing housing V0 UL94	
Protection class IEC/EN 60529		IP65 (double insulation 🔲)	
Cam switch	enclosed thermal current [Ithe]	20A	
	rated insulation voltage [Ui]	690V	
	product ID	PX20 Giovenzana line	
	contacts	double gap positive opening	
	markings		
Cable entry		1xM20+1xM16	
Versions		single speed motor configuration (other configuration on request)	
Notes		-fully adjustable metallic rods □ 6x120mm - reinforced mechanical stop -rubber covering wheel	



↑ Other versions available on request





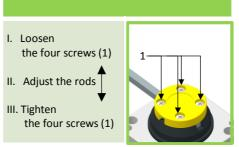
Reinforced mechanical stop insert



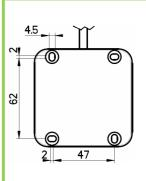
Section view



Rod adjusting guide



Fixing holes





Picture

contact opencontact close

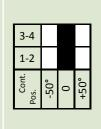


Versions → 0 →

FCP245

single speed

3 positions automatic return to "0" with mechanical

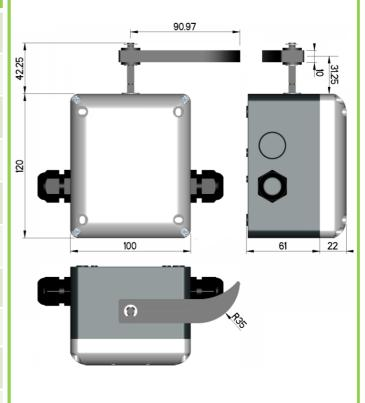


 \uparrow Other versions available on request

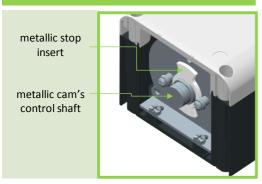
Dimensions

interlock (●)

Characteristics			
Standards		IEC/EN 60947/3	
Case		self extinguishing housing V0 UL94	
Protection class IEC/EN 60529		IP65 (double insulation 🔲)	
Cam switch	enclosed thermal current [Ithe]	40A	
	rated insulation voltage [Ui]	690V	
	product ID	CX40 Giovenzana line	
	contacts	double gap positive opening	
	markings		
Cable entry		M20 (max 8)	
Versions		two pole on-off switch (other configuration on request)	
Notes		- reinforced mechanical stop	



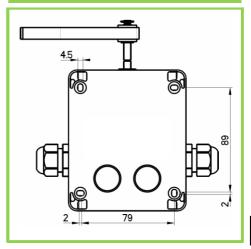
Reinforced mechanical stop insert



Section view



Fixing holes





General characteristics		FCR	FFH	FCP
Markings		C€ EHE	CE	(€
Standards		IEC/EN 60947/3	IEC/EN 60947/3	IEC/EN 60947/3
Case		self extinguishing housing V0 UL94	self extinguishing housing V0 UL94	self extinguishing housing V0 UL94
Protection class IEC/EN 60529		IP65 (double insulation 🔲)	IP65 (double insulation 🔲)	IP65 (double insulation 🔲)
Climate	Operating	-25°C + 55°C		
temperatu	re Storage	-30°C + 70°C		
C	Cable entry	N° 1 dia. 22.5mm	1xM20 + 1xM16 M20 (max 8)	
Versions		 single or double speed motor configuration 3,4 or 4 with mechanical stop positions 	single speed motor configuration (other configuration on request)	two pole on-off switch (other configuration on request)
Notes		fully adjustable aluminium rods □ 6x300mm with "0" indicator - reinforced mechanical stop	 fully adjustable metallic rods □ 6x120mm reinforced mechanical stop -rubber covering wheel 	- reinforced mechanical stop
Weig	ht KG (approx)	0.5	0.35	0.55
Electrical characteristics		FCR	FFH	FCP
Cam switch product ID		P016 Giovenzana line	PX20 Giovenzana line	CX40 Giovenzana line
:	Standards	IEC/EN 60947/3 – UL508	IEC/EN 60947/3 – UL508	IEC/EN 60947/3 – UL508
	Markings			
Enclosed th	nermal current [Ithe]	16A	20A	40A
Rated insi	ulation voltage [Ui]	690V	690V	690V
I	Frequency	50/60 Hz	50/60 Hz	50/60 Hz
Rated	AC21A-AC22A	16A - 690Vac	20A - 690Vac	40A - 690Vac
operating	AC23A 3ph 230V	13A - 4kW	16A - 5kW	35A - 11kW
current	AC23A 3ph 400V	13A - 7.5kW	16A - 9kW	32A – 18.5kW
	ort circuit withstand t (gG 20A - 690V)	5kA	5kA	10kA
Contacts		double gap positive opening	double gap positive opening	double gap positive opening
	caliber	A3 (EN60947-1)	A3 (EN60947-1)	A5 (EN60947-1)
Connectio	screw size	M3.5	M3.5	M4
	max torque	0.8 Nm (EN60947-1) 7.5 lb.in. (UL508)	0.8 Nm (EN60947-1) 7.5 lb.in. (UL508)	1.2 Nm (EN60947-1) 10.6 lb.in. (UL508)
Connectal	flexible or solid ectable min/MAX 1x0.75/4 – 2x0.75/2.5		1x0.75/4 – 2x0.75/2.5	2x2.5/10
section	flexible or solid AWG	16-12	16-12	14-6