Multi-purpose
Ultra-quick clamping
New ergonomic key
High clamping power

RSATILE

06-160

06-325

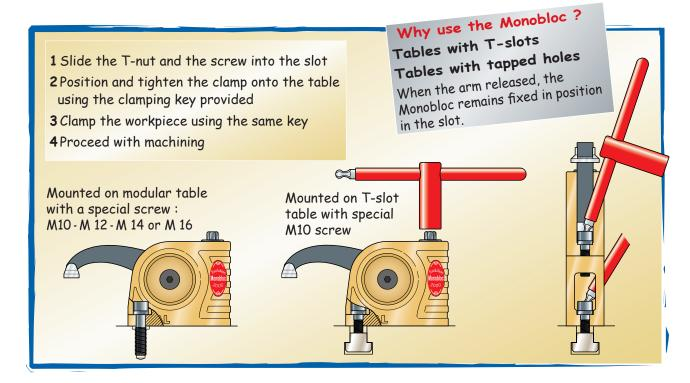
Clamp with clamping key
Fixing screws supplied separately
Aluminium swivel shoe and body, steel arm.

Monobloc	Clamping Force	Reach	Clamping Height	Torque	Ref.
Short arm	16000 N.	33	0 to 80 mm	80 N.m	06-020
Long arm	12000 N.	61	- 8 to 102 mm	80 N.m	06-030
XXL arm	8000 N.	132	- 43 to 155 mm	80 N.m	06-035

The clamp is mounted using screws and remains in a fixed position

Coated clamping key, height 58 mm (Standard)
Nickel-plated clamping key, height 88mm (with XXL arm)





Monobloc Box set	Clamping Force	Reach	Clamping Height*	Ref.
Short arm	16000 N.	33	0 to 154 mm	06-110
Long arm (*with riser block)		61	- 8 to 176 mm	06-100

Contents: 2 Monoblocs, 2 riser blocks,

1 clamping key, 1 extra-long arm,

 $4 \times M$  10 screws,  $6 \times M$  10 T-nuts with spring (for 14, 16 & 18mm slots)



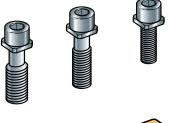


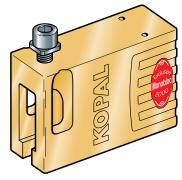
## Ref. Monobloc fittings M 10 Clamping screws for slot sizes 06-080 $M 10 \times 35$ 12 and 14 mm $M 10 \times 40$ 16 and 18 mm 06-085 $M 10 \times 45$ 20 and 22 mm 06-090 Clamping screws for tapped holes $M 12 \times 40$ M 12 06-065 $M 14 \times 45$ M 14 06-070 $M 16 \times 45$ M 16 06-075



These riser blocks can be stacked in order to clamp very high workpieces.

Supplied with M 10  $\times$  35 mm clamping screw.

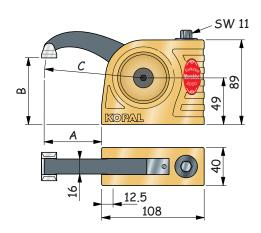




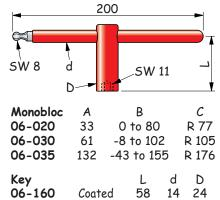




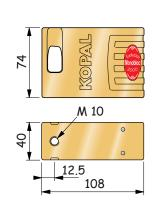
M 10 T-nuts Slot size Ref.				
12 mm	90-100			
14 mm	90-105			
16 mm	90-110			
18 mm	90-115			
20 mm	90-120			
22 mm	90-125			
24 mm	90-130			
28 mm	90-135			







06-325 Nickel-plated 88





## Accessories Ref.

10

Extra-long arm 05-140
Set of 4 different 06-150

shaped aluminium swivel shoes

Accessories on page 53

Swivel shoe N°2 Ref. 06-802

